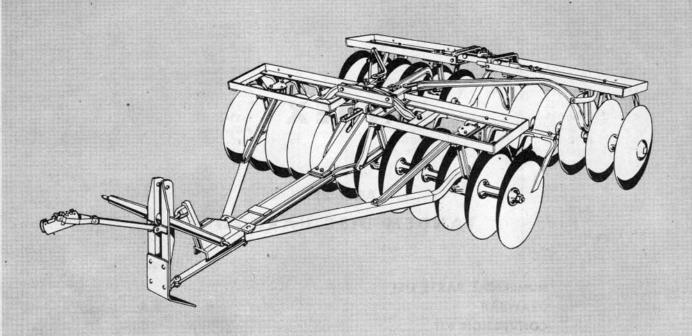
ABO-21 TANDEM DISC HARROW



PARTS LIST

February, 1945





INDEX

ABO-21 TANDEM DISC HARROW

						PAGE
NUMERICAL PARTS LIS	T					3
DRAWBAR						4 & 5
CONVERSION KIT .						5
HITCH FRAME						6 & 7
FRONT GANG FRAME						8 & 9
REAR GANG FRAME						10 & 11
FRONT SNUBBER						12
REAR SNUBBER						13
DISC GANG BOLT .						14 & 15
TRAILER REACHES .						

IMPORTANT!!!

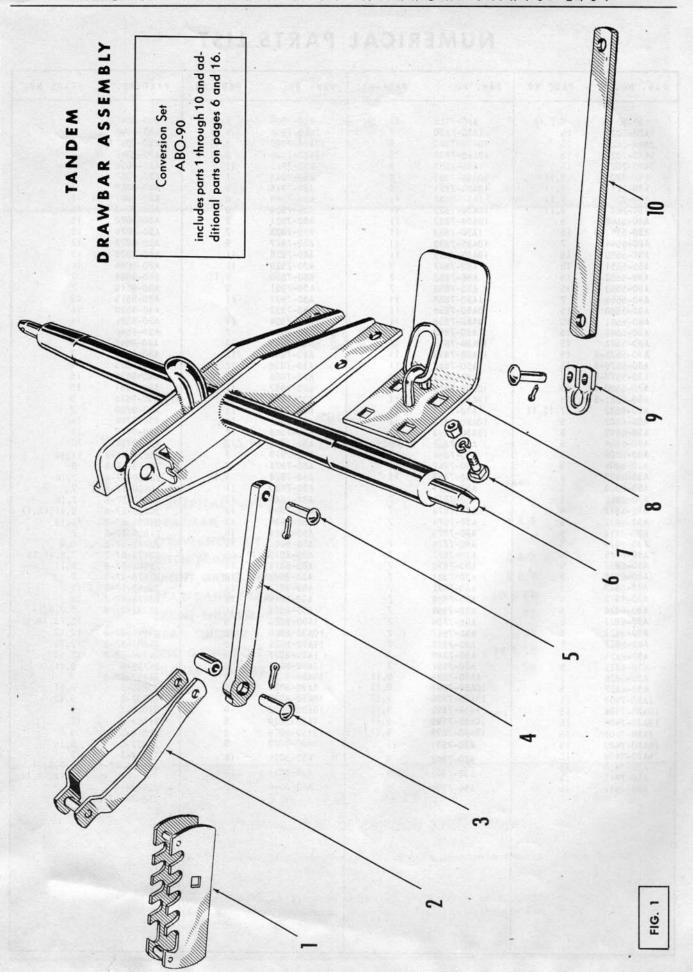
GIVE PART NUMBER AND DESCRIPTION WHEN ORDERING

ABO-21 Tandem Disc Harrows equipped with new hitch start at Serial No. 22700

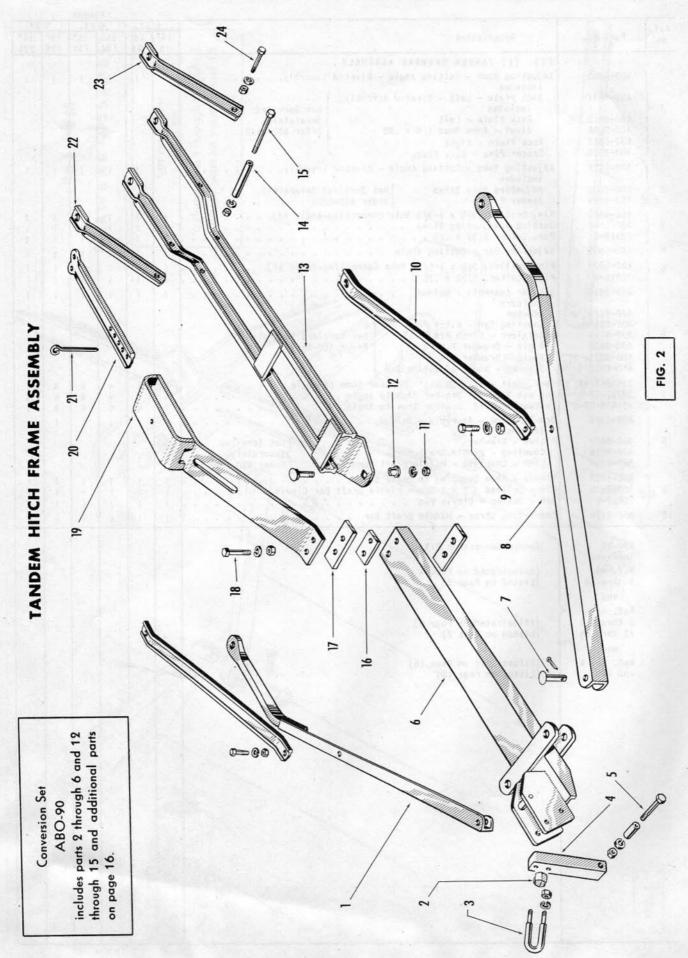
To convert ABO-20 Tandem with old style hitch to ABO-21 Tandem with new style hitch, order ABO-90 conversion kit. For details of this set refer to Page 5.

NUMERICAL PARTS LIST

PART NO.	PAGE NO.	PART NO.	PAGE NO.	PART NO.	PAGE NO.	PART NO.	PAGE NO.
AB0-90	5,7,16	A30-7413	15	AB0-7905	9,11	AB0-8041	16
IAB0-202	15	IAB0-7830	9	IAB0-7906	9,11	AB0-8046	7
2AB0-202	15	10AB0-7830	9	10A30-7906	9,11	AB0-8047	9
4A30-202	15	19AB0-7830	9	19AB0-7906	9,11	AB0-8048	9,11
5AB0-202	15	IAB0-7831	9	A30-7913	II.	AB0-8056 AB0-8057	7
A90-220	9,11	10AB0-7831	9	AB0-7915 AB0-7918	7 9	AB0-8058	7
AB0-221 AB0-222	9,11	19AB0-7831 1AB0-7832	11	AB0-7919	9	AB0-8067	15
AB0-223	9.11	I 0AB0-7832	ii	AB0-7920	9	AB0-8069	15
AB0-5540	5	19AB0-7832	11	A30-7921	9	AB0-8070	15
AB0-5541-B	15	IAB0-7833	11	AB0-7923	7	AB0-8071	15
AB0-5544	7 .	10AB0-7833	- 11	AB0-7927	9	AB0-8077 AB0-8078	12
AB0-5550	15	19AB0-7833	11	AB0-7928 A30-7929	11	AB0-8084	16
AB0-5551 AB0-5552	15 15	AB0-7837 AB0-7852	7 7	AB0-7929	9.11	AB0-9508	7
AB0-5553	15	AB0-7853	7	AB0-7931	9	AB0-9510	7
A30-5559	7	IAB0-7858	11	AB0-7932	11	A30-9515	13
AB0-5560	15	10A30-7858	11	AB0-7933	7	A30-9520	16
AB0-5561	15	19AB0-7858	11	AB0-7934	11	A30-9521 A80-9546	16
AB0-5562	15	IAB0-7859	11	AB0-7936 AB0-7945	7	AB0-9549	9
AB0-5563 A30-5575-B	15 15	10AB0-7859 19AB0-7859	ii	AB0-7946	13	AB0-9565	7
AB0-5576-B	15	AB0-7860	ii	AB0-7955	12	AB0-9575	. 9
AB0-5577-B	15	IAB0-7862	11	A30-7956	12	AB0-9650	15
AB0-5580-B	15	10AB0-7862	11	AB0-7957	11	A80-9651	15
AB0-5581-B	15	19AB0-7862	11	A30-7958	11	AB0-9666 AB0-9700	5 7
A80-5582	7,12,13	IABO-7863	11	AB0-7960 AB0-7961	ii.	A30-9714	15
AB0-6802 A30-6803	5	10AB0-7863 19AB0-7863	ii	AB0-7963	12	AB0-9715	15
AB0-6804	5	AB0-7865	9	AB0-7964	12	A30-9752	12
A30-6805	5	A30-7856	11	AB0-7970	7	20878-\$7-8	11,16
A30-6806	5	AB0-7867	11	AB0-7971	9,11	20879-57-8	9 7,16
A30-6807	5	AB0-7869 AB0-7871	7	AB0-7973 AB0-7980	11	20880-S7-8 20890-S7-8	7,10
A80-6809 A30-6810	5	A30-7872	7	AB0-7984	13	20892-57-8	7.16
A30-6811	5	AB0-7873	7	AB0-7985	13	20895-87-8	9,11,12,13
AB0-6812	5	A80-7874	7	A30-7986	13	21008-57-8	12,13
AB0-6813	5	AB0-7875	7	AB0-8005	16 16	21534-S7-8 23413-S7-8	7 5.9
AB0-6814 AB0-6815	5	AB0-7876 A30-7877	7 7	AB0-8006 AB0-8010	16	23473-57-8	7,9,11,15
A30-6816	5	AB0-7878	7	A80-8011	16	23503-37-8	9,11
AB0-6817	5	A30-7881	7	A30-8012	16	23578-57-8	7
A30-6818	5	AB0-7882	/7	AB0-8013-A		23543-57-8	12
A30-6819	5	A30-7883	7	A30-8014-A		23673-37-8	5.7.9.11.
A80-6820	5	A30-7884 AB0-7886	7 7	AB0-8015 IAB0-8026	16	33792-37-8	12,13,15,16
AB0-6821 A30-6822	5	AB0-7887	7	10A30-8026	9	33944-57-8	12,13
AB0-6823	5	AB0-7888	7	19AB0-8026	9	34091-37-8	12,13
A80-6824	5	AB0-7889	7	IAB0-8027	9	34094-37-8	12,13
A30-6825	5	A30-7897	7	10AB0-8027 19AB0-8027	9	34709-S 34807-S7-8	9,11
AB0-6826	5	IAB0-7898 IOAB0-7898	9,11	IAB0-8028	9	60985-S	9.11
A30-5827 IAB0-7408	5 .	19A30-7898	9,11	10AB0-8028	9	60997-8	9,11
10A30-7408	15	1AB0-7899	9,11	19AB0-8028	9	61010-3	9
19A30-7408	15	10AB0-7899	9,11	IAB0-8029	9	61063-8	16
IAB0-7409	. 15	19480-7899	9,11	10AB0-8029	9	72018-S	5 5.16
10AB0-7409	15	AB0-7901	11	19480-8029	9	72037-S 72057-S	7
19A30-7409 AB0-7410	15	A30-7902	9	A30-8036	16	351436-57-8	5,7,9,11,
AB0-7410	15	AB0-7903	. 9	AB0-8037	16		12,13,15,16
AB0-7412	15	AB0-7904	9	AB0-8040	16	351484-5	16
						353024-37-8	15
		A Partie					
The state of				100			
						The state of the state of	
The state of the s							

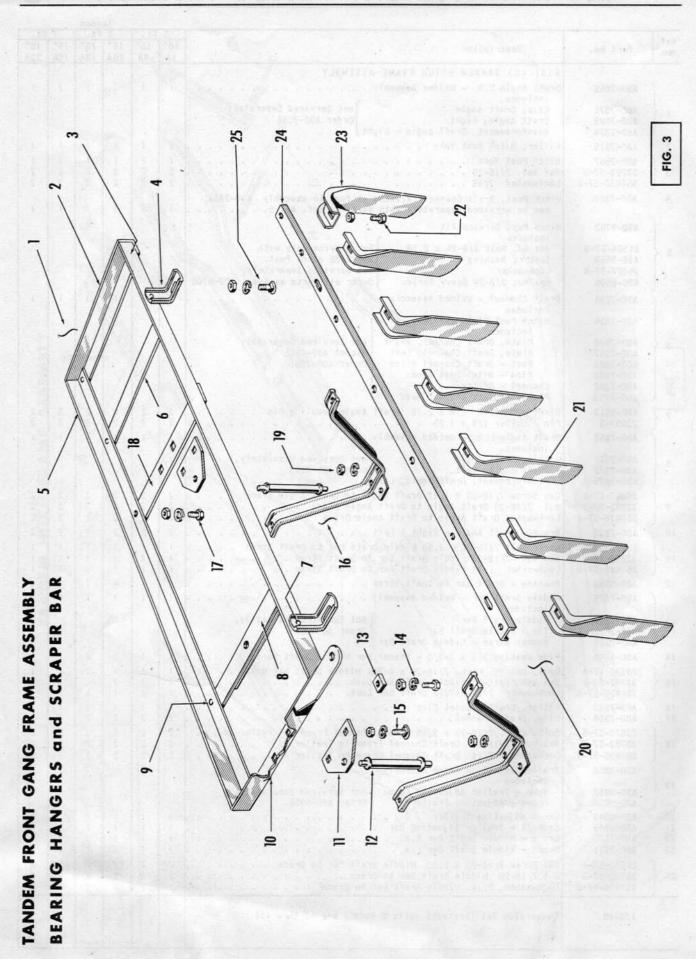


			E	Ft.		Ft.	7	Ft.
Ref.	Part No.	Description	16"	18" 4A	16" 10A	18"	16" 19A	18
200		FIG. (I) TANDEM DRAWBAR ASSEMBLY	IA	4A	TUA	13A	ISA	22
1	AB0-6810	Adjusting Rack - Cutting Angle - Riveted Assembly,	- 1	1	L	1	1	- 1
		includes						
13	AB0-6811	Rack Plate - Left - Riveted Assembly, includes Not Serviced	00					
	AB0-6812	Rack Plate - Left Rivet - Cone Head 1/4 x .38 Separately, Order ABO-6810	- 27	N S				
	AB0-9666 AB0-6813	Rack Plate - Right			183			
1	AB0-6814	Spacer Pins - Rack Plate						
1	AD0-6802	Adjusting Yoke - Cutting Angle - Riveted Assembly, includes	1	1	1	- 1	1	- 1
2 {	AB0-6803 AB0-6804	Adjusting Yoke Strap Spacer Pin Not Serviced Separately, Order ABO-6302						
. (AB0-6815	Pin, Drilled, 3/8 x 1-3/8 Yoke Connecting-Angle Adj		1	!	1	1	.!
3	AB0-5540 72018-S	Bushing - Adjusting Strap	· i	1			1	1
4	AB0-6805	Adjusting Bar - Cutting Angle	- 1	1	-1	1.3	1	1
5 {	AB0-6809	Pin, Drilled, 3/8 x I-5/8. Yoke Connecting-Angle Adj	1	1	1	1	1	-1
1	72018-8	Pin,- Cotter, 5/32 x .75	13	1	1	1	1	1
1	AB0-6816	Drawbar Assembly - Welded,	1	1	10	10		1
	AB0-6817	Drawbar			1			3
6	AB0-6818 AB0-6819	Coupling Eye - Hitch Post Retainer - Linch Pin Not Serviced Separately,			MY			25
	AB0-6820	Angle - Drawbar R.H. Order ABO-6816		1	y/11	4	5	9
13	ABO-6821	Angle - Drawbar L.H. Bracket - Angle Adjusting Bar		13	1		168	5
(AB0-6822 23413-57-8	Carr. Bolt - 7/16-20 x 1" Drawbar Shoe to Anyle	4	4	4	4	4	4
7 {	33792-S7-8 351436-S7-8	Hex Nut 7/16-20 Drawbar Shoe to Angle		4	4	4	4	4
1	AB0-6806	Drawtar Shoe - Assembly - Welded,	1	1	1	1	1	1
8	AB0-6807	Shoe - Drawbar Not Serviced	9	100	18		NE.	1
	AB0-6826	Coupling - Middle Draft Bar Separately, Order ABO-6806	T W	100		1		Œ.
. (AB0-6827 AB0-6823	Clevis - Shoe Coupling to Draft Bar	1	1	!	!	1	
9 {	AB0-6825 72037-S	Pin - Drilled 1/2 x 1-5/8 - Middle Draft Bar Clevis	1	1	1	1	1	1
0	ABC-6824	Connecting Strap - Middle Draft Bar	1	1	- 1	1	1	1
	AB0-90	Tandem Conversion Kit	7000					N
	Ref. No.	(Illustrated on Page 4						18
	I thru IO	(Listed on Page 5)						SAS
	Ref. No.	Land the Market of the Market State of the Control			8	The		44
	2 thru 6 & 12 thru 15	(Illustrated on Page 6) (Listed on Page 7)	12	A				
	and Ref. No. 4	(Illustrated on Page 16)	1				15 17	18
	and 16	(Listed on Page 16)		0.0	- 0			
					198			
						25	19.5	
			100	100		13.3		
		A to the second of the second			1 93	19 3	7118	
			1 13		100	T A		
				1		4 4		
						18 1	. 50	
					116	1	P.	
			138		13	8 4	1	
				1		1 3	130	
			1	1	1	1	188	-8
				1	118	= =		
			150	1	1 5 5	19 . 1		
					1 8	18 8		

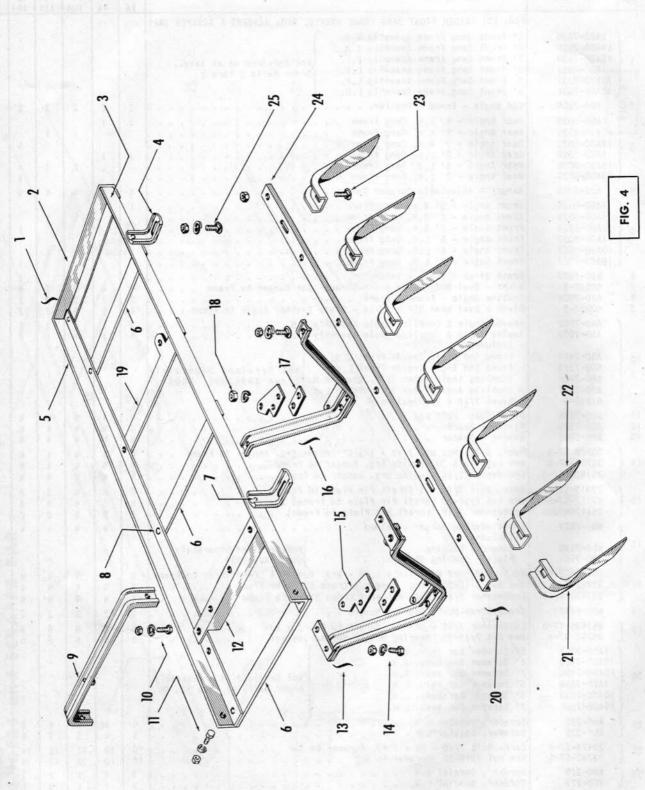


www.ntractorclub.com

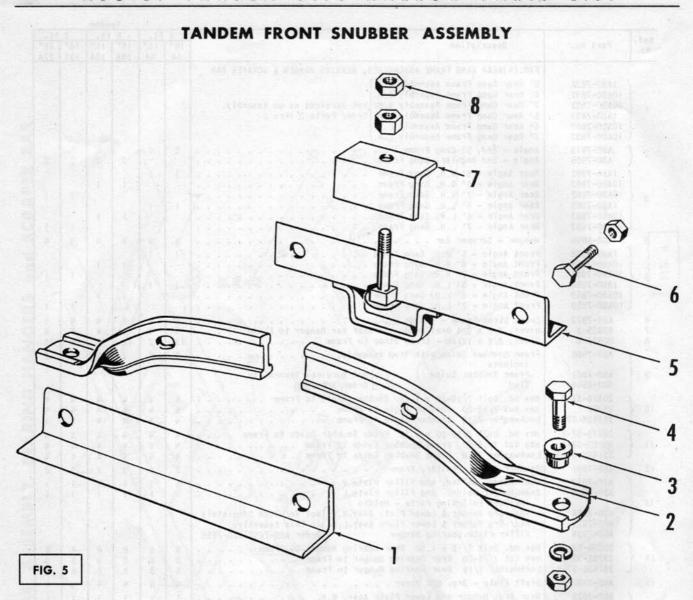
	house grant of		5	Ft.		ndem Ft.	7	Ft.
Ref. No.	Part No.	Description	16"		16" 10A	18"	16"	18" 22A
		FIG. (2) TANDEM HITCH FRAME ASSEMBLY						
(AB0-7852	Draft Angle R.H Welded Assembly	1	1	-1	-1	1	1
1	AB0-7871	includes Clip, Draft Angle Not Serviced Separately						
'	AB0-7872	Draft Angle, Right Order ABO-7852 Reinforcement, Draft Angle - Right	13					
2	AB0-7374 AB0-7915	Filler, Hitch Post Yoke	1	1	1	- 1	1	1
1	AB0-7897	Hitch Post Yoke	1	1	1	1	1	1
3 {	33792-S7-8 351436-S7-8	Hex Hut 7/16-20	2	2 2	2 2	2	2 2	2
4	AB0-7888	Hitch Post, Draft Channel, Riveted at foot in assembly ABO-7881, can be serviced separately with parts in Ref. No. 5	1	1	1	1	1	i
	AB0-9700	Hitch Post Service Kit						
5	21534-57-8	Hex Hd. Bolt 3/8-24 x 2.50 For Service Only with	27	1	A	-16		
	AB0-5559	Spacer, Bushing ABO-7888 Hitch Post. Lockwasher Not Serviced Separately,		1		All		/
	34807-S7-8 AB0-9508	dex Nut 3/8-24 Heavy Series Order all Parts as Assy. ABO-9700	S.	12	1 1	7.9		
1	ABC-7881	Draft Channel - Welded Assembly	1	1	1	1	1	1
	AB0-7884	includes Hitch Post Plate Assembly includes						
6	AB0-7886	Plate, Draft Channel, Right Not Serviced Separately	169					
	AB0-7887 AB0-7888	Plate, Draft Channel, Left except ABO-7888 Post - Draft Channel Hitch Order ABO-7881	131	Yes	N.		100	
	AB0-7889	Pins - Hitch Post Stop	1	M	THE STATE OF	13/4		
	AB0-7882 AB0-7883	Channel - Draft Plates - Draft Channel Head	25	1/3	18	11	1	
7 {	AB0-7853 AB0-9510 72057-S	Rivet - Drilled 5/8 x 2.75 Draft Angle Coupling Pin	2 2	2 2	2 2	2 2	2 2	2 2
1	AB0-7853	Draft Angle L.H Welded Assembly	1	1	1	1	1-	- 1
	AB0-7871	includes Clip. Draft Angle Not Serviced Separately,	100		100	1	. All	
8	AB0-7873 AB0-7875	Draft Angle, Left Reinforcement, Draft Angle, Left						
9 {	20892-\$7-8 33792-\$7-8 351436-\$7-8	Cap Screw 7/16-20 x 1.12 Draft Angle to Draft Angle Brace	. 2	2 2 2	2 2 2	2 2 2	2 2 2	2 2 2
10	AB0-7837	Brace - Draft Angle - Right & Left		2	2	2	2	2
11 {	23473-S7-8 33792-S7-8 351436-S7-8	Carr. Bolt 7/16-20 x 1.50 Middle Draft Bar to Draft Strap	. 1	1	1	1	1	1
12	AB0-5582	Bushing - Draft Bar to Draft Strap	1 0	1	1	1	1	1
100	AB0-7876	Middle Draft Bar - Welded Assembly	- 1	1	L	1	1	1
13	AB0-7877 AB0-7878 AB0-7923	Middle Draft Bar Tie - Middle Draft Bar Hammer Strap - Middle Draft Bar			1			
14	AB0-5544	Pipe Bushing 3/8 x 3-3/8 - Spacer For Middle Draft Bars	. 1	1	1	1	1	1
15 {	20890-S7-8 33792-S7-8	Bolt, Hex Hd. Mach. 7/16-20 x 4-3/4 Middle Draft Bar Bush		1	1	1	1	1
12	351436-37-8	Lockwasher 7/16 Middle Draft Bar Bush	. i	i	i	i	i	i
16 17	AB0-7933 AB0-7936	Filler, Draft Channel Clip	. 2	2	2	2	2	2
18 {	23578-S7-8 33792-S7-8	Bolt, Carr. 7/16-20 x 2.88 Draft Channel Frame to Trailer Adj Hex Nut 7/16-20 Draft Channel Frame to Trailer Adj	. 2	2 2	2 2	2	2 2	2 2
}	351436-S7-8 AB0-8056	Lockwasher 7/16 Draft Channel Frame to Trailer Adj	. 2	2	2	2	2	2
19 4	AB0-8057	includes Yoke - Trailer Adjusting Frame Not Serviced Separately,						1
	AB0-8057 AB0-8058	Frame - Adjusting Trailer Order ABO-3056					13	
20	AB0-8046	Bar - Adjusting Trailer	: 1	1	1	1	1	1
21	AB0-9565 AB0-7970	Brace - Middle Draft Bar R.H.	. 1	i	1.	i	1	i
23	AB0-7971	Brace - Middle Draft Bar L.H	. 1	1	1	1	1	1
24 {	20880-S7-8 33792-S7-8 351436-S7-8	Cap Screw 7/16-20 x 1.38 Middle Draft Bar to Brace	. 2	2 2 2	2 2 2	2 2 2	2 2 2	2 2 2
	AB0-90	Conversion Set (Includes parts 2 thru 6 and 12 thru 15)				,	18	
					1			1



D. C			5	Ft.		Ft.	7	Ft.
Ref.	Part No.	Description	16" IA	-	16"	18"	16"	
		FIG. (3) TANDEM FRONT GANG FRAME ASSY'S, BRG. HANGERS & SCRAPER BARS	- 1/4	10	TOA	IJA	IJA	221
1	IAB0-7830 I0AB0-7830 I9A80-7830 IAB0-7831 I0AB0-7831 I9AB0-7831	5' Front Gang Frame Assembly R.H. 6' Front Gang Frame Assembly R.H. 7' Front Cang Frame Assembly R.H. 5' Front Gang Frame Assembly L.H. 6' Front Gang Frame Assembly L.H. 7' Front Gang Frame Assembly L.H.						30.00
2	AB0-7905	End Angle - Frame - Regular	2	2	2	2	2	2
3 {	IABO-8028 IOABO-8028 I9ABO-8028 IABO-8029 IOABO-8029 ISABO-8029	Rear Angle - 5' R.H. Gang Frame	1	1	1	1		1
4	AB0-8048	Hanger - Adjustable Scraper Bar	4	4	4	4	4	4
5 {	1AB0-8026 10AB0-8026 19AB0-8026 1AB0-8027 10AB0-8027 19AB0-8027	Front Angle - 5' R.H. Gang Frame	1	1	1	1	1	50
6 7 8 9	AB0-7973 60985-S AB0-7904 60397-S	Cross Strap - Frame - Inside	4 2 8	4 2 8	4 2 8	4 2 8	2 4 2 12	2 4 2 12
	AB0-7902 AB0-7903	Inside Angle & Coupling Angle Assembly R.H	1	1	l L	1	1	1
10	AB0-7918 AB0-7919 AB0-7920 AB0-7921 61010-S	Frame End Angle Inside Front R.H. Frame End Angle Inside Front L.H. Coupling Angle Outer Trlr. Reach R.H. Coupling Angle Outer Trlr. Reach L.H. Rivet 7/16 x 7/8 Oval Head						MININA B
11 12 13	AB0-7865 AB0-9575 AB0-9549	Plate-Gang Draft Pin	4 4	4 4 4	4 4	4 4 4	4 4	4 4
14 {	20879-S7-8 33792-S7-8 351436-S7-8	Mach. Bolt, Hex Hd. 7/16 x 1-3/4" Inside Brg. Hanger to Frame Hex Nut, 7/16-20 Inside Brg. Hanger to Frame	4 4	4 4 4	4 4	4 4	4 4	4 4
15 {	23413-S7-8 33792-S7-8 351436-S7-8	Carr. Bolt 7/16 x I (Draft Pin Plate to Frame)	8 8	8 8	8 8 8	8 8 8	8 8	8 8
(AB0-7927	Front Bearing Hanger - Welded	4	4	4	4	4	4
16 {	AB0-7930 AB0-7931	Hanger - Bearing Plate - Bearing Stay Not Serviced Separately Order AB0-7927		1				100
17 {	20895-S7-8 33792-S7-8 351436-S7-8	Mach. Bolt Hex Hd. 7/16 x 1.75 - Brg. Hanger & Cross Strap to Frame. Hex Nut 7/16-20 Brg. Hanger & Cross Strap to Frame	4 .	4 4	4 4	4 4 4	4 4	4 4
13	AB0-8047	Cross Strap-Draft Bearing Hanger	2	2	2	2	2	2
19 {	351436-\$7-8 33792-\$7-8	Lockwasher 7/16 - Bearing Hanger to Bearing Box	8	8 8	8	8	8 3	8
20 {	IAB0-7898 IOAB0-7898 I9AB0-7899 IAB0-7899 IOAB0-7899 I9AB0-7899	5' Scraper Bar Assy. R.H. 6' Scraper Bar Assy. R.H. 5' Scraper Bar Assy. L.H. 6' Scraper Bar Assy. L.H. 7' Scraper Bar Assy. L.H. 7' Scraper Bar Assy. L.H.			V			
21 {	AB0-222 AB0-223	Scraper, Regular R.H	4	4	5 5	5 5	6	6
22 {	23473-S7-8 33792-S7-8	Carr. Bolt 7/16 - 20 x 1.50 Scraper to Bar	10	10	12	12	14	14
23 {	AB0-220 AB0-221	Scraper, Special R.H	1	1	1	1	1	.
24 .	1AB0-7906 10AB0-7906 19AB0-7906	Scraper Bar - Adjustable 5'	2	2	2	2	2	2
25 {	23503-S7-8 33792-S7-8 34709-S	Carr. Bolt 7/16 x 1.75 (Scraper Bar to Hanger)	4 4	4 4	4 4	4 4 4	4 4 4	4 4

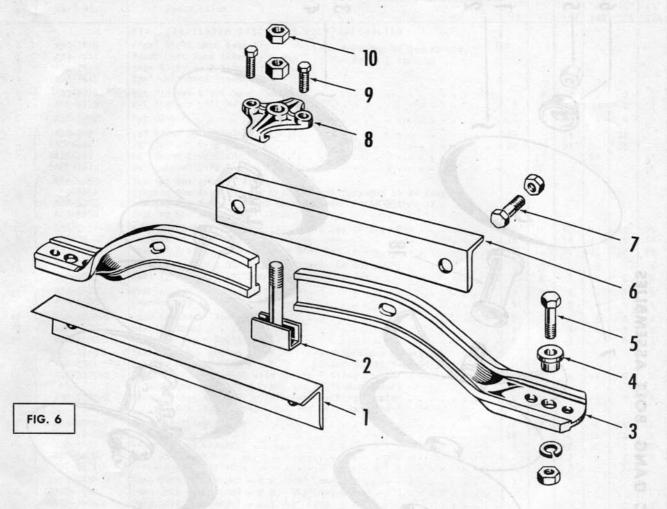


Ref.		THE RESIDENCE OF THE PROPERTY OF THE PARTY O	5	Ft.		Ft.	7	Ft.
No.	Part No.	Description	16" 1A	18" 4A	16" 10A	18" 13A	16" 19A	18" 22A
		FIG. (4) REAR GANG FRAME ASSEMBLIES, BEARING HANGER & SCRAPER BAR	-12	-10	100	100	100	220
	/ IAB0-7832	5' Rear Gang Frame Assembly R.H.)	1					18
	10AB0-7832 19AB0-7832	6' Rear Gang Frame Assembly R.H. 7' Rear Gang Frame Assembly R.H. Not Serviced as an Assembly.					1	
1	IAB0-7833	5' Rear Gang Frame Assembly L.H. Order Parts 2 thru 8						2
	10AB0-7833 19AB0-7833	6' Rear Gang Frame Assembly L.H. 7' Rear Gang Frame Assembly L.H.						*
2	AB0-7913	Angle - End, 5' Gang Frame	2	2			100	
4	AB0-7905	Angle - End Regular, Gang Frame	-	-	2	2	2	2
	1AB0-7862	Rear Angle - 5' R.H. Gang Frame	1	-1				
3 4	10AB0-7862 19AB0-7862	Rear Angle - 6' R.H. Gang Frame			1,		-	1
3	IAB0-7863	Rear Angle - 5' L.H. Gang Frame	1	-1				
	10AB0-7863 19AB0-7863	Rear Angle - 6' L.H. Gang Frame		63	1	- 1	1	
4	AB0-8048	Hanger - Scraper Bar	4	4	4	4	4	4
	1 AB0-7858	Front Angle - 5' R.H. Gang Frame	-1	1				
	10AB0-7858 19AB0-7858	Front Angle - 6' R.H. Gang Frame			1	-1	i	
5	IAB0-7859	Front Angle - 5' L.H. Gang Frame	-1	- 1			1	1
	10AB0-7859 19AB0-7859	Front Angle - 6' L.H. Gang Frame			1	1	-	
6	AB0-7973	Cross Strap-Frame - Inside	4	4	4	4	4	4
7	60935-S	Rivet, 3/8 x 3/4 Oval Head - Scraper Bar Hanger to Frame	4	4	4	4	4	4
8	60997-S (AB0-7960	Rivet, 3/8 x 13/16 - Cross Strap to Frame	12	12	12	12	16	16
		includes	2	2	2	2	2	2
9	AB0-7961 AB0-9546	Frame Snubber Guide Not Serviced Separately Stud Order ABO-7960	100			100		30
	(20878-57-8	Hex Hd. Bolt 7/16-20 x 1.25 Snubber Angle to Frame	4	4	4	4	4	4
10	33792	Hex Nut 7/16-20 Snubber Angle to Frame	4	4	4	4	4	4
	351436-87-8	Lockwasher 7/16 Snubber Angle to Frame	4	4	4	4	4	4
11	20878-S7-8 33792-S7-8	Hex Hd. Bolt 7/16-20 x 1.25 Frame Snubber Guide to Frame	4	4	4	4	4	4
	351436-87-8	Lockwasher 7/16 Frame Snubber Guide to Frame	4	4	4	4	4	4
12	AB0-7901	Snubber Angle, Trailer, Frame	2	2	2	2	2	2
	AB0-7957 AB0-7958	Rear Hanger Welded, and Filler Plate R.H		1	1	-	1	!
13		includes Following Parts - Welded		-			1	,
	AB0-7928 AB0-7929	Rear Brg Hanger & Lower Plate Assy.R.H. Not Serviced Separately Rear Brg Hanger & Lower Plate Assy.L.H. in this Assembly.						
	AB0-7934	Filler Plate Bearing Hanger Order AB0-7957,AB0-7958			100			
	20895-87-8	Hex Hd. Bolt 7/16 x 1.50 Rear Bearing Hanger to Frame	8	8	8	8	8	8
14	33792-S7-8 351436-S7-8	Hex Nut 7/16-20 Rear Bearing Hanger to Frame Lockwasher 7/16 Rear Bearing Hanger to Frame	8	8	8	8	8	8
15	AB0-7867	Draft Plate - Brg. Box Upper	4	4	4	4	4	4
	(AB0-7928	Rear Brg. Hanger and Lower Plate Assy. R.H	1	1	-1	1	1	- 1
16	AB0-7929	Rear Brg. Hanger and Lower Plate Assy. L.H includes Following Parts - Welded	1	1	1	1	1	1
	AB0-7930	Hanger - Bearing Not Serviced Separately		1	-		1	
17	AB0-7932 AB0-7980	Plate-Bearing Draft Lower Sorder ABO-7928, 7929						
	351436-57-8	Plate - Bearing Hanger Spacer	8	8	8	4	4	4
18	33792-57-8	Nut - 7/16 Hex Bearing Hanger to Bearing Box	8	8	8	8	8	8
	AB0-7860	Cross Strap - Frame - Outside	2	2				
19	AB0-7866	Cross Strap - Rear Frame - Outside with Clip Assy Welded, includes			2	2	2	2
	AB0-7860 AB0-7869	Cross Strap - Frame - Outside Not Serviced in this Assy. Extension Clip - Frame Cross Strap Order ABO-7866	0 4			116		
	1AB0-7898	5' Scraper Bar Assy. R.H.	1	1		100	E17-	
	10AB0-7898	6! Scraper Bar Assy. R.H.	thou	1979				
20 '	19AB0-7898 IAB0-7899	7' Scraper Bar Assy. R.H. Not Serviced as an Assembly, 5' Scraper Bar Assy. L.H. order Parts 21 thru 24	-			116-		
	10AB0-7899	6' Scraper Bar Assy L.H.	4	100	- 0	100	6-00	
	19AB0-7899	7' Scraper Bar Assy. L.H.		611				
21 .	AB0-220 AB0-221	Scraper - Special R.H		1	1		1	1
22	AB0-222	Scraper - Regular R.H	4	4	5	5	6	6
	AB0-223 1 23473-87-8	Scraper - Regular L.H	4	4	5	5	6	6
23 .	33792-57-8	Hex Nut 7/16-20 Scraper to Bar	10	10	12	12	14	14
OII	IAB0-7906	Scraper Bar - Adj. 5'	2	2		06	E VIII	
24	10AB0-7906 19AB0-7906	Scraper Bar - Adj. 6'	33	1	2	2	2	2
	23503-97-8	Carr. Bolt 7/16 x 1.75 Scraper Bar to Hanger	4	4	4	4	4	4
25	33792-S7-8 34709-S.	Hex Nut 7/16-20 Scraper Bar to Hanger	4 4	4	4	4	4	4
	01700-0,	1/2 No. 14 Del avel Dal to Hallyel	4	4	4	4	4	4

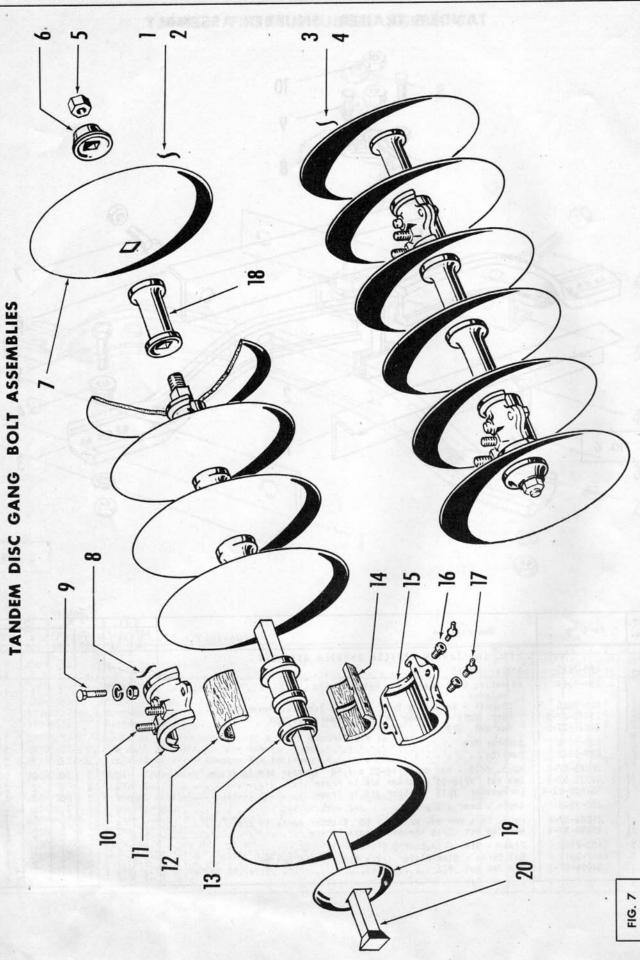


80 - 2	I DISC HARRO	W PARTS LIST - Continued			Tan	dem		
f.		Control of the contro	5	Ft.	6	Ft.	7	Ft.
0.	Part No.	Description	16"	18" 4A	16" 10A	18" 13A	16" 19A	18
8		FIG. (5) TANDEM FRONT SNUBBER ASSEMBLY	0 60 20		00000	diff.		
	AB0-7963	Angle - Front	1	1	1	1	1	1
	AB0-8077	Snubber Arm - Front	2	2	2	2	2	2
	AB0-5582	Bushing	2	2	2	2	2	2
1	20895-87-8	Mach. Bolt - Hex Hd. 7/16-20 x 1.50 Snubber Arm To Frame	2	2	2	2	2	2
1	33792-57-8	Hex Nut 7/16-20 Snubber Arm To Frame	2	2 2	2	2	2	2
-	351436-57-8	Lockwasher 7/16 Snubber Arm To Frame	2	2	2	2	2	2
1	AB0-7955	Angle - Rear - Welded Assembly	1	1	1	1	1	1
1	AB0-7956 AB0-7964 23643-57-8	Hanger - Hitch - Trailer Angle - Rear Carriage Bolt 5/8 x 4.00 Not serviced separately, order AB0-7955			315			
	34091-57-8	Hex Nut 5/8	1	1	1	1	1	1
1	21008-57-8	Mach. Bolt - Hex Hd. 9/16 x 1.50 Snubber Angle To Arm	2	2	2	2	2	2
-	33944-57-8	Hex Jam Hut 9/16 Snubber Angle To Arm	2	2	2	2	2	2
	AB0-9752	Angle - Front Snubber Adjusting Bolt		i	1	1	1	-1
	34094-57-8	mex Jam Nut 5/8	010	il	1		i	1

TANDEM TRAILER SNUBBER ASSEMBLY

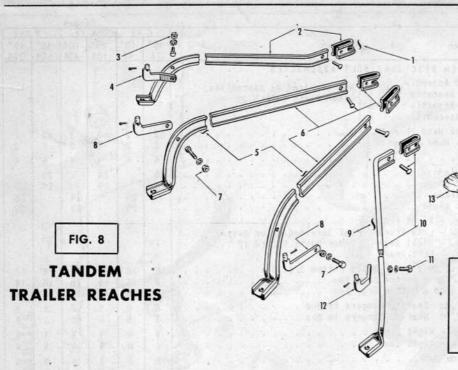


-					Ta	ndem		
Ref.	22.		5	Ft.	6	Ft.	7	Ft.
No.	Part No	Description	16" IA	18" 4A	16" 10A	18" 13A	16" 19A	18" 22A
		FIG. (6) TANDEM TRAILER SNUBBER ASSEMBLY	6	1				
1	AB0-7945	Angle - Front	1	1	1	1	1	1
	AB0-7984	Adjusting Bolt Assembly - Welded		1	-1	1	1	-1
2	AB0-7985 23673-S7-8 34091-S7-8	Channel - Adjusting Bolt Carr. Bolt - Snubber Adj. Hex Nut 5/8 Not Serviced Separately, Order ABO-7984	Ď,					
3	AB0-8078 AB0-5582	Snubber Arm	2 2	2 2	2 2	2	2	2
5 {	20895-87-8 33792-87-8 351436-87-8	Mach. Bolt - Hex Hd. 7/16-20 x 1.50 Snubber Arm to Frame	2	2 2 2	2 2 2	2 2 2	2 2 2	2 2
6	AB0-7946	Angle - Rear		il	ī	1	1	1
7 1	21068-S7-8 33944-S7-8	Mach. Bolt Hex Hd. 9/16 x 1.50 Snubber Angle to Arm	2	2	2	2	2	2
8	AB0-7986	Plate - Stop - Snubber	il	i	1	1	1	1
9	AB0-9515 34094-87-8	Set Screw - Stop Plate 1/2 x 1.25 11/16 Hex Hd	2	2	2	2	2	2



www.ntractdrclub.com

0.4			5	Ft	6	rt.	7	Ft.
Ref. No.	Part No.	Description	16"	13" 4A	16" 10A	18" 13A	16" 19A	18
		FIG. (7) TANDEM DISC GANG BOLT ASSEMBLIES	1.5	TA	TOA	104	154	
1	AB0-7410	Front Right Hand Assembly Not Serviced as Assemblies,	5					
2	AB0-7411	Front Left Hand Assembly Rear Right Hand Assembly						
4	AB0-7412 AB0-7413	Rear Left Hand Assembly			3			
5 {	AB0-9714 AB0-9715	Nut 7/8 Hex Right Hand Thread	2 2	2'	2 2	2 2	2 2	2 2
5	AB0-8069	Nut Washer	4	4	4	4	4	4
, {	1AB0-202 2AB0-202 4AB0-202 5AB0-202	[6" Round Disc Blade [6" Cut-out Disc Blade [8" Round Disc Blade [8" Cut-out Disc Blade		20 20	24 24	24 24	28 28	28 28
3 {	AB0-5550 AB0-5551 AB0-5552 AB0-5553	Bearing Box Assy Right Front Bearing Box Assy Left Front Bearing Box Assy Right Rear Bearing Box Assy Left Rear Order Parts 9 thru 17						
1	23473-S7-8 351436-S7-8 33792-S7-8	Carriage Bolt 7/16-20 x 1.50 Too & Bottom Brg. Box Lockwasher 7/16 Top & Bottom Brg. Box	16	16 16 16	16 16 16	16 16	16 16	16 16
1	AB0-9650 .	Bolt 7/16-20 x 1.38 Bearing Hangers to Box	8	8 8	- S	8	8	8
1	ABC-5562 ABO-5563	Bearing Box - Top - Right Front		4	4	4	4	4
	AB0-5581-B AB0-5577-B	Wood Bearing - Top	8 8	8	8	80,60	8	8
	AB0-5580-B (AB0-5560	Wood Bearing - Bottom - R.F. Not Serviced Separately,	8	8 .	8	8	8	8
4	AB0-5561 AB0-5575-B	Bearing Box - Bottom - R.R.	4	4	4	4	4	4
	AB0-5576-B	(Bearing Box ABO-556) with Grease Fitting Adapter	4	4	4	4	4	4
	AB0-5541-B 353024-S7-8	Grease Fitting Adapter	16	16	16	16 16	16 16	16
	AB0-8067 AB0-8070	Spool - Disc Spacer	8 2	8 2	12	12	16	16
	ABC-8071	Front Bumper Washer		2	2.	2	2	2
	1AB0-7403 10AB0-7408	Gang Bolt - 5' Model - R.H. 29" Long		2	2	2		
	19AB0-7408	Gang Bolt - 7' Model - R.H. 42" Long		112	4	-	2	2
	1AB0-7409	Gang Bolt - 5' Model - L.H. 29" Long	2	2	Unit	8		
	10AB0-7409	Gang Bolt - 6' Model - L.H. 35½" Long		1	2	2		
31	(ISABO-7409	Gang Bolt - 7' Model - L.H. 42" Long	1	1	100		2	2
			Will		100			
								1
					199	344		
			200				100	
				1 3		-	2.2	
				19	SHIP			188
								9
					1144		10	
					130	,		9
			, Div		11.118			
					100		1	
								-
					100		+	
			100		1			
						10-1	2000	25
				1	1			



Conversion Set
ABO-90
includes parts 2 and 10.

10-	Es/Ellinsden	THE RELEASE DESCRIPTION OF THE PROPERTY AND ADDRESS OF THE PROPERTY ADDRESS OF THE PROPERTY AND ADDRESS OF THE PROPERTY ADDRESS OF THE	Tandem				- 10	
Ref.	Part No.	* Description	5 16"	18"	6 16**	18"	16"	Ft.
NO.		FIG. (a) TIMESH TOLLIS OF LAWS	IA	4A	IOA	13A	19A	22A
1.	AB0-8040	FIG. (8) TANDEM TRAILER REACHES Reach Assy Outside L.H. Not Serviced as an Assembly. Order Parts 2 thru 4						
2	AB0-8014-A AB0-8084 61063-S	Reach & Clevis Assy Outside Left	1 1		1 11		1	1 1 1
3	AB0-8041 20878-87-8 351436-87-8 33792-87-8	Reach (Not Serviced Separately, Order ABO-8014-A Mach. Bolt Hex Head 7/16-20 x 1.25 Brace to Outside L. Reach Lockwasher 7/16 Brace to Outside L. Reach	1	1	111		1	1
5	AB0-8011 AB0-8005	Brace - Outside Left Trailer Reach	1	1	1	1	1	-1
	AB0-8015	Reach & Clevis Assy Inside	2	2	2	2	2	2
6	AB0-8006 61063-S AB0-8084	Reach }Not Serviced Separately, Order ABO-8015 Rivet, Oval dead 3/8 x 1.18 Clevis to Reach		2 2	2 2	2 2	2 2	2 2
7	20878-\$7-8 351436-\$7-8 33792-\$7-8	Mach. Bolt Hex Head 7/16-20 x 1.25 Brace to Inside Reach Lockwasher 7/16 Brace to Inside Reach	2	2 2 2	2 2 2	2 2 2	2 2 2	2 2 2
8 9	AB0-8012 AB0-8036	Reach Assy Outside R.H. Not Serviced as an Assembly.	2	2	2	2	2	2
	AB0-8013-A	Reach & Clevis Assy Outside R	1	1	.1	1	- 1	-1
10	AB0-8037 61063-S AB0-8084	Reach) Not Serviced Separately, Order ABO-8013-A Rivet, Oval Head 3/8 x 1.18 Clevis to Reach	I I	1	1	1	1	1
11	20878-S7-8 351436-S7-8 33792-S7-8	Mach. Bolt Hex Head 7/16-20 x 1.25 Brace to Outside R. Reach Lockwasher 7/16 Brace to Outside R. Reach	1	1	1	1	111	111
12	AB0-8010	Brace - Right - Outside Trailer Reach	. 1	1	1	.1	1	1
13	AB0-9520 AB0-9521 20880-\$7-8 20892-\$7-8 33792-\$7-8 72037-\$ 351436-\$7-8 351484-\$	Rear Pin-1/2 x 1.63 Oval Head Rivet - Drilled	4 2 2 4 12 4	4 4 2 2 4 12 4	4 4 2 2 4 12 4	4 4 2 2 4 12 4	4 2 2 4 12 4	4 4 2 2 4 12 4
		All Parts in Reference No. 13 are Shipped in Bag.	AL STA					

A30-90 Conversion Set (Includes Parts 2 and 10)