Ford

Series 1801 PARTS CATALOG

Supplement No. 1





SEPTEMBER, 1958

TRACTOR AND IMPLEMENT DIVISION

Ford Motor Company,

2500 East Maple Road, Birmingham, Michigan

www.ntractorclub.com

FORWARD

This publication lists the new service parts which are used exclusively for the Series 1801 Ford Industrial Tractor. This publication is a supplement to, and must be used in conjunction with the Tractor Parts Catalog, dated February, 1958. Instructions to be followed in locating parts are shown in the general information section, Page II of the February catalog. The Ford Industrial Tractor is basically the same as the Series 801 Tractor. Parts common to both Series 801 and 1801 are shown in the February catalog.

A numerical index of all parts shown in the supplement is included as a further aid for rapid identification of parts. All parts except accessories and accessory parts are crossreferenced with group numbers. Accessories and accessory parts are referenced to page numbers.



-



FIG:	PART NUMBER	PART NAME	REG	MODEL OR SERIES	YEAR
	1.	WHEELS, RIMS, DISCS	& HU	BS	
		1.1.1 Wheels			
14	312743	5-1/2 Bolt Hole Dia, w/7, 50 x 16 Tires		2	58/
_					50/
		1.1.4 Hub & Bolt Assy Front Wheel			
1A	313020	Incl. Cups 312548, 312518 & 6 Bolts		1	- Lever
		Inc. Cops stasto, sizoto & o Bolts	2		58/
-1.5		1.1.5 Bolt - Front Wheel			
1A	313022	1	1.7		
	313022		12		58/
			_		
		1.1.6 Nut - Front Wheel Hub Bolt			
1A	2N-1012		12		58/
		1.1.7 Cone & Roller Assy Front Wheel H	Bearing		
IA	312520	Outer w/313020	2	1	Last
1A	8L-4221	Inner w/313020	2		58/
-			_		
		1.1.8 Cup - Front Wheel Bearing	-		
1A	312518	Inner w/313020	2	1	1.001
1A	312548	Outer w/313020	2		58/
-					567
		1.1.9 Retainer Assy Front Hub	-		
1A	312523		2		1.007
-			-		58/
		1.1.10 Cup - Front Hub			
1A	313023				
-	010000		2		58/
-			_		
	1	1.2.1 Rims - Rear Wheels	-		
	313197	12" x 28"	2	Optional Equipment	1.00
-			-	oproma Equipment	58/
-			_		
-					
-			_		
-			-		
				Valler with the state of a second second	





YEAR

58/

PARTS TRACTOR CATALOG

NO. REGO

1

PART NUMBER

PART NAME

MODEL OR SERIES

2.

313554

BRAKES AND BRAKE CONTROLS

BRAKE CONTROLS

2.2

no

2B

2, 2, 1 Pedal - Brake

R. H.

 - Brake Pawl	

2B	NCA-2324-A			1	58/
0.996.05		34808-57	Washer 7/16 Lock		
		20894-S8	Bolt 7/16 - 20 x 1.68 (Pawi Arm) Hex Hd.	1	58/
		74181-S	Key 1/4 x 7/8 (Arm to Camshaft) Woodruff	1	58/

2.2.12 Pawl - Brake

2B	NCA-22785-B			2	 58/
		72255-58	Pin 3/16 x 1 (Pawi & Parking) Brake Lever to Camshaft Lever & Pawi Arm) Groove	2	58/

2.2.13 Lever - Parking Brake

2B	NCA-22071-A NCA-22072-A	R,H,	1	58/
2B	NCA-22072-A	L.H.	1	58/

Sector - Brake Pawl 2,2,14

2B	NDA-2796-B	2	58/
		-	

2.2.15 Guide - Parking Brake Control Rod

2B	312817	2	58/

2.2.16 Rod - Parking Brake Pawl Control

2B	312818	L.H. Short	1	58/
2B	312819	R.H. Long	1	58/
-				

2.2.17 Spring - Parking Brake Pawl Control

2B	312821	Lower	2	58/
B	312822	Upper	2	58/
	- 2012 C.W.	44719-S8 Washer 1/4 (Spring Seat) Flat	8	58/
_				
_	-			

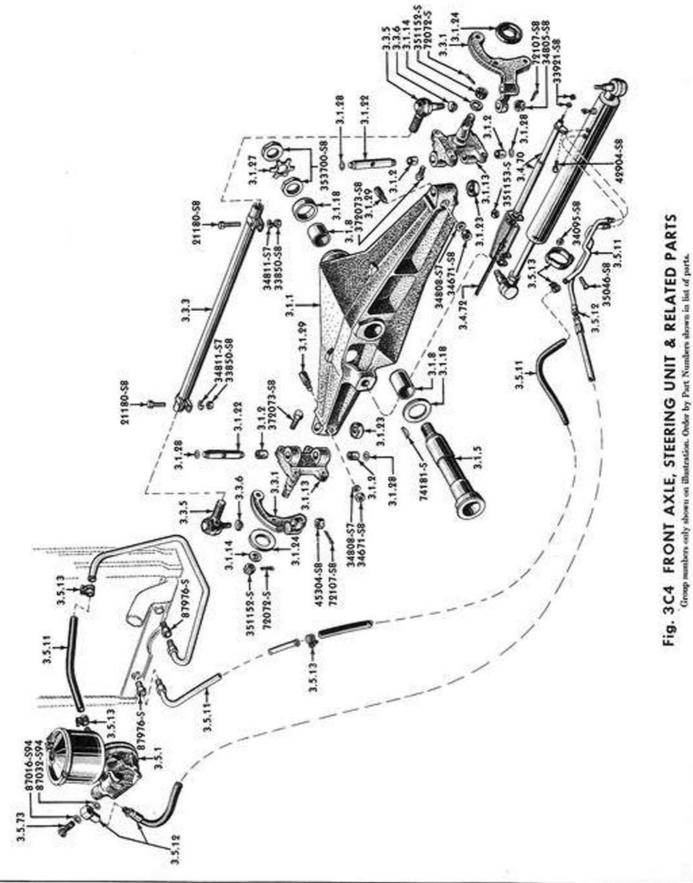
2.2.18 Clip - Parking Brake Pawl Control Rod

2B	8M-9825	Rod to Lever	2	58/
		2.2.20 Handle - Parking Brake Pa	wi Control Rod	
	312820	L.H.		58/



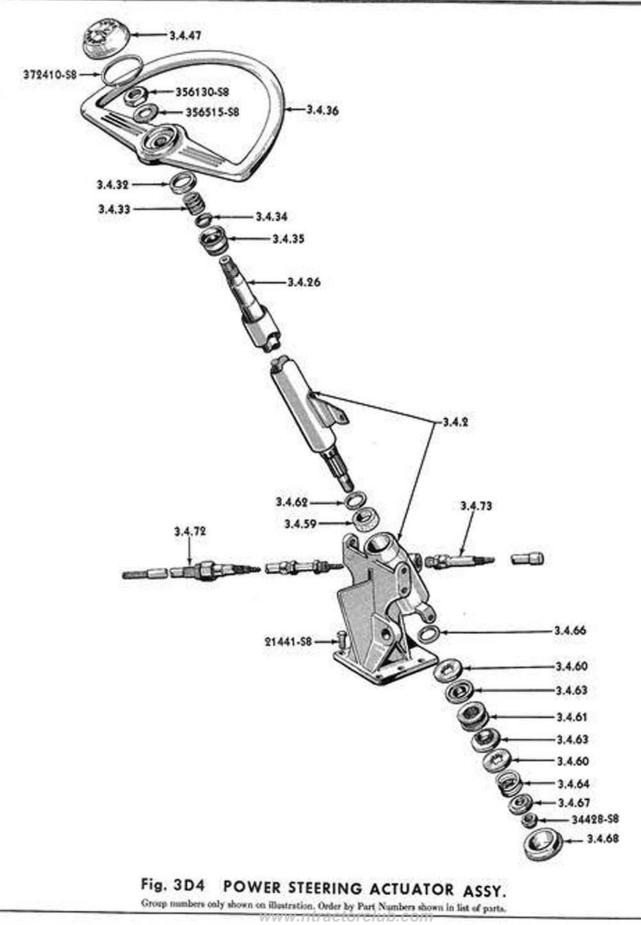








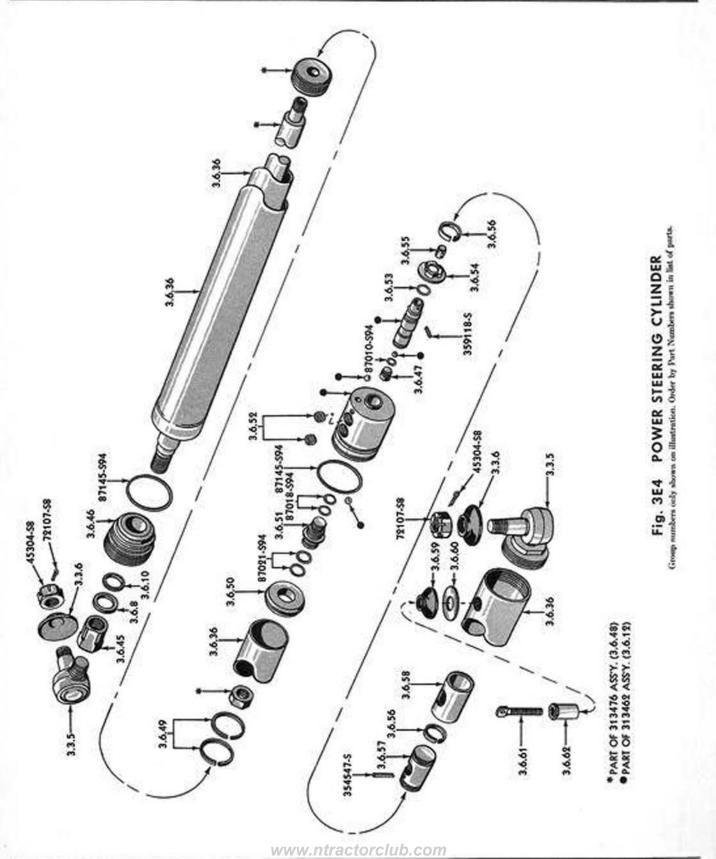




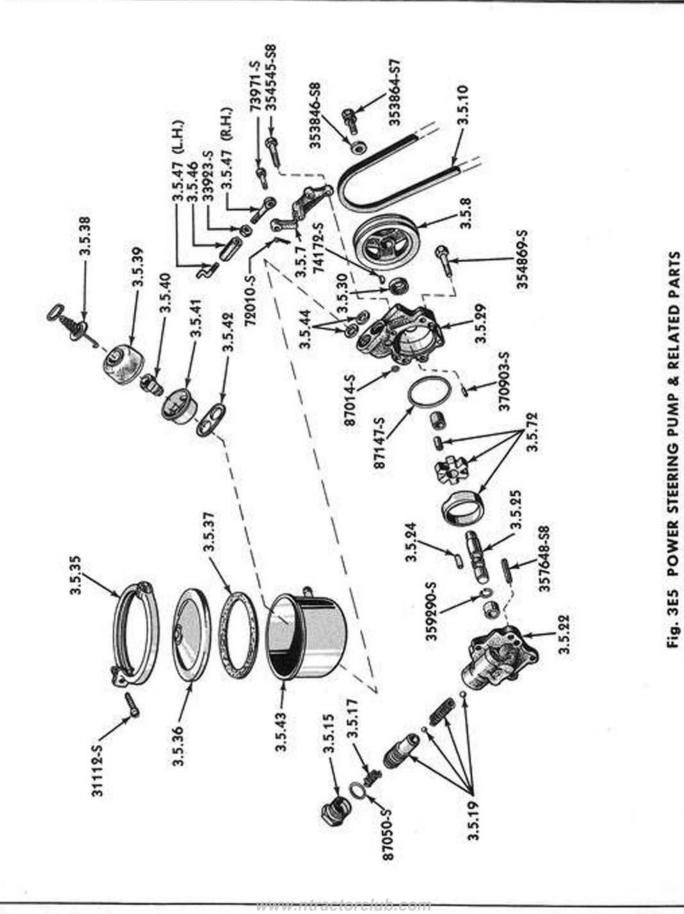












Geoup numbers only abown on illustration. Order by Part Numbers abown in list of parts.

7





FaG:	PART NUMBER	PART NAME	NO. REGO	MODEL OR SERIES	YEAR
	3.	FRONT SUSPENSION & STEER		TEM	
	3,1	FRONT AXLE; SPINDLES & RELATI	ED PARTS		
		3.1.1 Axle Assembly - Front	1999 (1799) 1999 (1799)		
3A1	312538	Incl. 312562 & 312563	1		58/
	1	3.1.2 Bushing - Front Wheel Spindle			
941	TDBA-3110-A	Jushing - Front wheel Spinale			
SAI	105A-3110-A		4		58/
		3.1.4 Support Assy Front Axle			
19A	312596		1		58/
		351505-S8 Washer 5/8 Flat			100
		354462-S8 Bolt 5/8 - 11 x 2-3/4 (Support to Engine) Hex Hd.	2		58/
		3.1.5 Pin - Front Axle			
3A1	312560	NARAN STREET AND	1.1		
JAI	512500	Assy. 74181-S Key 1/4 x 7/8 Woodruff	1		58/
		353700-S8 Nut 1-11/16 - 18 (Pin & Axle to			
-		Support) Hex	1		58/
		3.1.8 Bushing - Front Axle			
3A1	A REAL PROPERTY OF A REAL PROPER	Front w/312538	1		58/
3A1	312563	Rear w/312538	1		58/
		3.1.13 Spindle Assy Front Wheel	11-		
3A1	312593	Incl. TDBA-3110-A Bushing	2		58/
		72072-S Pin - 5/32 x 1, 50 Cotter			
		351152-S Nut - 7/8 - 14 (Spindle to Front Wheel Hub) Hex Castle Slotted	2		58/
		3.1.14 Washer - Front Hub Bearing Retainer			
3A1	BB-1195		2		58/
		3.1.18 Spacer - Front Axle			
3A1	312557	Pin Thrust - Rear	1		58/
3A1	312558	Pin Thrust - Front	1		58/
		3.1.22 Pin - Spindle			
		3.1.22 Pin - Spindle			
3A1	TDBA-3115-A		2		58/
		3.1.23 Bearing Assy - Spindle Pin			
3A1	81T-3123-A		2		58/
		www.niractorchob.e			1.00





PARTS TRACTOR CATALOG

ng:	PART NUMBER	PART NAME	REO'D	MODEL OR SERIES	TEAR
	3.	FRONT SUSPENSION & STEEP	RING SYS	TEM	
		3.1.24 Shield - Front Wheel Hub Mud			
3A1	312565	W/312593	2		58/
	·	3.1.25 Stud - Front Axle Support			
19A	312599		4		58/
		34808-S7 Washer 7/16 Lock			
_		34671-S8 Nut 7/16 - 20 (Stud to Front Axle Support) Hex	4		58/
+					
		3.1.26 Insulator Assy - Support	1		
19A	NCB-6038-A		2		58/
	All and a second				00/
		3.1.27 Washer - Front Axle Pin Lock			1
3A1	NCA-4636-A	W/312560	1		58/
	1	3,1.28 Ring - Spindle Pin Seal			
3A1 T	TDBA-3125-A		4		58/
		3.1.29 Pin - Spindle Locking			
3A1	81T-3122		2		58/
	a standard	34808-S7 Washer 7/16 Lock			407
		34671-S8 Nut 7/16 - 20 (Retain Spindle			
-		Pin & Locking Pin) Hex	2		58/
		3.1.30 Shield Assy Power Strg. Control Frt.	Cable		
3C4	313174	Outer	1		
3C4	313272	Inner	1		58/
		42904-S8 Bolt & L/W 1/4 - 20 x 5/8 (Inner			58/
-		Shield to Cylinder) Hex Hd.	2		58/
-					
		3.1.31 Washer - Power Strg. Cyl. Connecting S	Sleeve End		
3C4	313293		1		50/
100 PT					58/

3.3

STEERING LINKAGE, DRAG LINKS & RELATED PARTS

3.3.1 Arm - Front Axle Spindle

A1	312591	L. H.	1	58/
A1	312592	R.H.	1	58/
-		372073-S8 Bolt 9/16 - 12 x 1.88 (Arm to Spindle Assy.) Hex Drid. Hd.	6	58/
-				



3.



YEA

PARTS TRACTOR CATALOG

NO.

	and the second
and the second of the property of the second s	CONTRACTOR OF THE OWNER OWNER OF THE OWNER
PART NUMBER	PART NAME

MODEL OR SERIES

FRONT SUSPENSION & STEERING SYSTEM

3.3.3 Sleeve - Steering Drag Link Adjusting

3A1	312929	Assy.	1	58/
		34811-S7 Washer 5/8 Lock		
		33850-S8 Nut 5/8 - 18 Hex		
		21180-S8 Bolt, 5/8 - 18 x 2,75 (Clamp to Sleeve) Hex Hd,	2	58/

3.3.5 End Assy. - Drag Link, Conn. Rod & Power Steering Cylinder

3A1	309567	Kit - Steering Tie Rod End L. H.	1	58/
		Consists of the following:		
-		(1) 312922 End Assy. (N.S.)		
_		(1) 8Q-3332-A Dust Cover		
_		(1) 87901-S8 Fitting 1/8 Lube		
		(1) 45304-S8 Nut 7/8 - 14 Hex Stotted		
		(1) 72107-S8 Cotter Pin	24.1 (1.1) A	
3A1	309568	Kit - Steering Tie Rod End R.H.	1	58/
		Consists of the following:		36/
		(1) 312921 End Assy, (N.S.)		
_		(1) 8Q-3332-A Dust Cover		•
		(1) 87901-S8 Fitting 1/8 Lube		
_		(1) 45304-S8 Nut 7/8 - 14 Hex Slotted		
		(1) 72107-S8 Cotter Pin		
3E4	313473	Power Strg. Cyl. End Assy, R.H.	1	58/
3E4	313474	Power Strg. Cyl. End Assy. L.H.	1	58/
10	27.500	72107-S8 Pin 1/8 x 2 Cotter	2	58/
		45304-S8 Nut 7/8 - 14 Hex Slotted	2	58/
_				

3.3.6 Cover Assy. or Seal - Steering Linkage Ball Stud Dust

	3.4	STEERING GEAR AND	RELATED PARTS	
3E4	313552	Dust Seal	2	58/
3A1	8Q-3332-A		2	58/

3.4.2 Housing Assy. - Steering Gear

3D4	313356	Actuator	1	58/
		21441-S8 Bolt 7/16 - 14 x 1, 12 (Actuator Assy. & Choke Rod Brkt, to Trans.) Hex Hd.	4	58/

3.4.26 Shaft Assy. - Steering

3D4	313348	Actuator	1	58/
		34424-S8 Nut 1/2 - 20 (Wheel, Spring & Seat to Shaft) Hex Lock	1	58/

3.4.32 Seal - Steering Column Dust

3D4	313395	1	58/
		www.ntractore/ub.cdm	

ng:





FIG:	PART NUMBER		PART NAME	NO. MODEL OR SERIES	YEAR
	3.		FRONT SUSPENSION & STE		
		3.4.33	Spring - Steering Column Bearing		
3D4	8N-3520		ana yang tang tang tang tang tang tang tang t	1	58/
-		3.4.34	Seat - Steering Column Bearing Sprin		100
3D4	8N-3518		Sent Steering Column Dearing Oprin	1	
5.54	011-0010	_		1	58/
		3.4.35	Bearing Assy Steering Column		
3D4	8N-3517			1	58/
		3.4.36	Wheel Ages - Occurry		
		3.4.30	Wheel Assy Steering		
3D4	313140	95654	5 COT Markey 50 . 4 50 m	1	58/
-		35051	5-S8B Washer . 70 x 1. 50 Flat 4-S8 Nut 11/16 - 20 (Strg. Wheel		
		55111	to Shaft) Blind	1	58/
-		-			
		3.4.47	Emblem - Power Steering		_
3D4	313374	-		1	58/
		3.4.59	Spacer - Power Steering Actuator Hou	ising	
3D4	313661			1	lead
304	313001			1	58/
		3.4.60	Washer - Power Steering Actuator Fr	iction	
3D4	313347	_		2	58/
		3.4.61	Wheel - Power Steering Actuator		
3D4	313346	1		1	201
303	515510				58/
		3.4.62	Washer - Power Steering Actuator Shi	aft Thrust	
3D4	313422	-		1	58/
		3.4.63	Bushing - Power Steering Actuator W	/haal	
and	010010	0.4.00	Dusting - Power Steering Actuator w		-
3D4	313345			2	58/
		3.4.64	Spring - Power Steering Actuator Frie	ction	
3D4	313343			1	58/
		2 4 66	Washes Bouns Gass Labories Chaft		
mel		3.4.66	Washer - Power Strg. Actuator Shaft		
3D4	313340	-		2	58/
		3.4.67	Seat - Power Strg. Actuator Friction	Spring	
3D4	313342	_		1	58/
-					-





TEAR

PARTS TRACTOR CATALOG

	the second s
PART NUMBER	

3.

PART NAME

REG'D

MODEL OR SERIES

FRONT SUSPENSION & STEERING SYSTEM

3.4.68 Cap - Power Steering Actuator

3D4	313341		1	58/
		3.4.70 Shield Assy Power Steering Contro		

.....

3C4	313174	Outer	1	58/
3C4	313272	Inner	1	58/
		42904-S8 Bolt & L/Washer 1/4 - 20 - 5/8 (Shield Assy, -Inner to Cyl.) Hex	2	58/

3.4.71 Washer - Power Steering Cyl. Conn. Sleeve End

3C4	313293		1	58,
		3.4.72 Cable & Cond	luit Assy Power Steering	

313551			1	58/
	351153-S	Nut 7/8 - 14 Hex Jam	1	
	34914-57	Washer 7/8 Lock (Internal tooth)	1	
	33921-58	Nut 1/4 - 28 Hex Jam (Cable & Conduit Assy. to Cyl. & Shield Assy.)	2	58/
	351075-S	Nut 9/16 - 18 Hex Jam (Lock Cable Conduit Sleeve to Cable Conduit Assy.)	1	58/
	313551	351153-S 34914-S7 33921-58	351153-S Nut 7/8 - 14 Hex Jam 34914-S7 Washer 7/8 Lock (Internal tooth) 33921-S8 Nut 1/4 - 28 Hex Jam (Cable & Conduit Assy. to Cyl. & Shield Assy.) 351075-S Nut 9/16 - 18 Hex Jam (Lock Cable Conduit Sleeve to Cable	351153-S Nut 7/8 - 14 Hex Jam 1 34914-S7 Washer 7/8 Lock (Internal tooth) 1 33921-S8 Nut 1/4 - 28 Hex Jam (Cable & Conduit Assy, to Cyl. & Shield Assy.) 2 351075-S Nut 9/16 - 18 Hex Jam (Lock Cable Conduit Sieve to Cable 2

3.4.73 Conduit Assy. - Power Steering Ext. Cable Flexible

3104	313534		1	58/
	100000			
		A 74 Deschot Demos Standard Co.		

Bracket - Power Steering Control Cable 3.4.74

Front	1	58/
34807-S7 Washer 3/8 Lock		
33800-S8 Nut 3/8 - 24 Hex		
20389-S8 Bolt 3/8 - 24 x 1.00 (Front Brkt. to L.H. Side Member) Hex Hd.	1	58/
Center	1	58/
Rear	1	58/
	34807-S7 Washer 3/8 Lock 33800-S8 Nut 3/8 - 24 Hex 20389-S8 Bolt 3/8 - 24 x 1.00 (Front Brkt. to L.H. Side Member) Hex Hd. Center Center	34807-S7 Washer 3/8 Lock 33800-S8 Nut 3/8 - 24 Hex 20389-S8 Bolt 3/8 - 24 x 1.00 (Front Brkt, to L, H, Side Member) Hex Hd. 1 Center 1

3.5

POWER STEERING PUMP, OIL RESERVOIR & RELATED PARTS

3.5.1 Pump, Reservoir & Pulley Assy. - Power Steering

3E4	313148	N.S. Orde	er Components	1	58/
		3.5.7 Br	acket - Power Steering Pump Sup	port	

3E4	313421	W/313148 Pump	1	58/
		354545-S8 Bolt 3/8 - 16 x 2, 50 (Bracket to Pump Housing) Hex Hd,	2	58/
_				

12

FIG:





13

1.0		PARTS TRACTO	K CATAL	.OG	3 61747-01
ng:	PART NUMBER	PART NAME	ALOO	MODEL OR SERIES	YE
	3.	FRONT SUSPENSION & STEEP	RING SYST	/EM	
		3.5.8 Pulley - Power Steering Pump			
3E4	313150	W/313148 Pump Assy.	1		58/
		353846-S8 Washer 5/16 Flat			
		353864-S7 Screw & L/W 5/16 - 18 x .87 (Pulley to Pump) Hex Hd.	1		58/
_		74172-S Key 1/8 x 1/2 Woodruff (Pulley to Pump Shaft)	1		58/
		3.5.10 Belt - Power Steering Pump			
3E4	313149	W/313148 Pump Assy.	1		58/
		3.5.11 Hose or Tube Assy Power Strg. Ret	urn		
3C4	313179	- Provide the second seco	Section		
3C4	313180	Cooler to Pump Tube Assy, Cooler to Pump Hose	1		58/
3C4	313269	Cyl. to Cooler Tube Assy. Upper	1		58/
3C4	313270	Cyl. to Cooler Tube Assy. Lower			58/
3C4	313271	Cyl. to Cooler Hube Assy, Lower Cyl, to Cooler Hose	1		58/
00.	GAGATA	87976-S Connector (Tubes to Conter)	1		58/
		(subjective contex)			58/
		3.5.12 Hose or Tube Assy Power Strg. Pun	ap		
3C4	313181	Tube & Hose Assy.	2		58/
		3.5.13 Clamp Assy Power Strg. Hose			
3C4	313372	Pressure & Return Tubes to Cyl.	1		- 1
		34108-S8 Nut 1/4 - 20 Sq.			58/
		35046-S8 Bolt 1/4 - 20 x . 75 (Tubes to Cyl.) Rd. Hd.	1		
	313444	Tubes to Engine			58/
		34141-S8 Nut #10-32 Square			58/
		31628-S Screw #10-32 x 5/8 (Clamps & tube to brkt. to engine)	1.0		
3C4	59T-2342-A3	Fillister Hd. W/Return tubes Cyl. to Cooler	1		58/
304	001-2012-00	W/Return tubes Coler to Pump	2		58/
		W/Return takes cover to Fump	2		58/
	1	3.5.14 Pump Assy Power Steering			
3E4	313351	W/313148 Pump Assy.	1		58/
2	3	3.5.15 Fitting - Power Steering Pump Valve O	utlet		
3E4	KD-33627-A	Cap - W/313148 Pump Assy.	New Classical State		1.00
See.	110-00001-14	87050_S04 "O'Plan (Demos Store D	1		58/

3E4	313351	W/313148 Pump Assy.	1	58/
3E4	KD-33627-A	3.5.15 Fitting - Power Steering Pump Valve Out	Let	
364	KD-33021-A	Cap - W/313148 Pump Assy. 87050-S94 "O'Ring (Power Strg. Pump Valve	1	58/
and the second s		Outlet Cap Seal)		

3.5.17 Spring - Power Steering Pump Flow Control Valve

E4	313371	W/313148 Pump Assy.	1	58/
_			and the second	
_		Contraction and the second		
		A CONTRACTOR OF		





na	PART NUMBER	PART NAME	NO.	MODEL OR SERIES	TEAR
	3.	FRONT SUSPENSION & STEEL	RING SYST	EM	
		3.5.19 Valve Assy Power Steering Pump			
3E4	313366	W/313148 Pump Assy.	1		58/
-		3.5.22 Cover Assy Power Steering Pump F	lousing		
onal	010550		11.11.11.11.11.11.11.11.11.11.11.11.11.		1001
3E4	313553	W/313148 Pump Assy.	1		58/
-		357648-S8 Pin 5/16 x 3/4 Dowel 370903-S Pin - Dowel	2		58/
		354869-S8 Bolt 3/8 - 16 x 2.00 (Cover to			
		Housing) Hex Hd.	3		58/
		3.5.24 Pin - Power Steering Pump Rotor Driv	ne		
3E4	LA-33633-A	W/313148 Pump Assy.	1		58/
1.5		3.5.25 Shaft - Power Steering Pump Rotor			
3E4	KD-33611-A	W/313148 Pump Assy.	1		58/
		359290-S Snap Ring	1		58/
		3.5.29 Housing Assy Power Steering Pump	, <u> </u>		
3E4	313365	W/313148 Pump Assy.	1		58/
		87014-S94 "O"Ring (Flow Director Seal)	1		58/
-		87147-S94 "O'Ring	1		58/
		3.5.30 Seal Assy Power Steering Pump Sh	aft Oil		
3E4	LA-33623-A	W/313148 Pamp Assy.	1		58/
		3.5.35 Clamp Assy Power Steering Reserv	oir Cover		
3E4	231133	W/313148 Pump Assy.	1		58/
-		31112-S32 Screw 1/4 - 20 x .87 Fill. Hd.	1		58/
-		3.5.36 Cover Assy Power Steering Oil Res	servoir		
3E4	231134	W/313148 Pump Assy.	1		58/
_		3.5.37 Gasket - Power Steering Oil Reservoi	r Cover		
3E4	231191	W/313148 Pump N.S. order 231134	1		58/
		3.5.38 Retainer Assy Power Strg. Oil Ret	ervoir Filter	Element	
and	616666				50/
3E4	313362	W/313148 Pump Assy.	1		58/
		3.5.39 Element Assy Power Strg. Oil Res	ervoir Filter		
3E4	313353	W/313148 Pump Assy.	1		58/
1001	010040				

www.ntractorclub.co





ria:	PART NUMBER	PART NAME	ALG'D	MODEL OR SERIES	YEAR
	3.	FRONT SUSPENSION & STEE	and the second se	EM	-
-		3.5.40 Stud - Power Strg. Oil Reservoir			
3E4	231115	W/313148 Pump Assy.	1		50/
_					58/
		3.5.41 Support - Power Strg. Oil Reservoir	Filter Element		
3E4	313363	W/313148 Pump Assy.	1		58/
		3.5.42 Reinforcement - Power Strg. Oil Rese	rvoir Orifice		
3E4	LE-33553-A	W/313148 Pump Assy.	1		58/
_					~
		3.5.43 Reservoir & Tube Assy Power Strg	. 011		
3E4	313355	W/313148 Pump Assy.	1		58/
	_	3.5.44 Gasket - Power Strg, Pump Intake & F	Exhaust Orifice		
3E4	AG-33547-A	W/313148 Pump Assy.	1		58/
	and the second sec				567
_		3.5.45 Bracket - Power Strg. Pump Tube	No.		
	313373	Tube to Engine			58/
		3.5.46 Turnbuckle Power Strg. Pump Adjustin	ng		
3E4	310042	W/313148 Pump Assy.	1		58/
	and the				
		3.5.47 Rod - Power Strg. Pump Adjusting Tur	rnbuckle		
3E4	310039	L.H. Thread W/313148 Pump Assy.	1		58/
3E4	310043	R.H. Thread W/313148 Pump Assy.	1		58/
		72010-S8 Pin 1/8 x 5/8 Cotter 73971-S8 Pin 3/8 x 1, 56 (R. H. Rod to			
		73971-S8 Pin 3/8 x 1.56 (R.H. Rod to Power Strg, Pump)Clevis	1		58/
		33923-S8 Nut, 5/16 - 24 (R.H. Rod to			
-		Turnbuckle) Hex	1		58/
		3.5.72 Kit - Power Steering Rotor			_
3E4	HPN-3612-A	W/313148 Pump Assy.	1		58/
		3.5.73 Bolt - Power Strg. Pressure Hose			
3C4 3C4	313307	87016-S94 "O'Ring -(Pressure Hose Bolt	1		58/
		Seal)	1		58/
3C4		87034-S94 "O'Ring (Pressure Hose Bolt			
		Seal)	1		58/
		3.5.74 Filter - Power Strg. Pump By-Pass			
-	313549		1		58/
_		3.5.75 Retainer - Power Steering Pump Gaske	ł .		
1	313548				
-	010010		1		58/





FIG:	PART NUMBER	PART NAME	REG'D	MODEL OR SERIES	YEAR
	3.	FRONT SUSPENSION & STEE	the second second second second second	EM	
_	3.6	POWER STEERING CYLINDER AND R	ELATED PART	8	
	1	3.6.8 Seal - Power Strg. Cylinder Piston R	od Outer		
3E4	313454		1		58/
		3.6.10 Seal Assy Power Strg. Cylinder P	iston Rod Inner		
3E4	313456		1		58/
		3.6.12 Housing & Spool Assy Power Strg.	Control Valve		
3E4	313462	Cylinder Valve	1		58/
0.11	010100	87010-S94 "O"Ring (Cvl. Valve Spool)	1		58/
		359118-S Pin 1/8 x 5/8 Roll	1	1	58/
		372489-S "O"Ring (Cyl. Valve Spool)	1		58/
		3.6.36 Tube Assy Power Steering Cylinde	or in the second s		
3E4	313475	Tube Inner	1		58/
3E4	313478	Tube Outer	1		58/
		A S IS DOWN DOWN ON CONTRACT	Ded Ped		
		3.6.45 Sleeve - Power Strg. Cyl. Connecting			1
3E4	313472		1		58/
		3.6.46 Guide - Power Strg. Cyl. Piston Rod			
3E4	313477		1		58/
		87145-S94 "O''Ring - Piston Rod Guide	2		58/
		3.6.47 Plug - Power Strg. Cyl. Valve Spring	5 5		
3E4	313464	T	1		58/
VD1					
		3.6.48 Piston Rod Assy Power Strg. Cyl.			
3E4	313476		1		58/
		3.6.49 Ring - Power Strg. Cyl. Piston			-
024	313459		2		58/
3E4	313439		-		9997
		3.6.50 Retainer - Power Strg. Cyl. Inner To	ube		
3E4	313461		1		58/
		3.6.51 Plug - Power Strg. Cyl. Valve Houst			
		3.6.51 Plug - Power Strg. Cyl. Valve Houst			
3E4	313463		1		58/
		87018-S94 "O'Ring - Valve Hsg. Plug	2		58/
		87021-S94 "O'Ring - Valve Hsg. Plug	2		58/
		3.6.52 Seat - Power Strg. Cyl. Valve Body			
364	313457		2		58/
-		www.ptractorclub			





PARTS TRACTOR CATALOG PART NUMBER PART NAME 1101 MODEL OR SERIES NO. REQ'D YEAR 3. FRONT SUSPENSION & STEERING SYSTEM 3.6.54 Retainer - Power Strg. Cyl. Spool Oil Seal 3E4 313460 1 58/ 3, 6, 55 Pin - Power Strg. Cyl. Valve Actuating 313465 3E4 1 58/ 3.6.56 Bushing - Power Strg. Cyl. Valve Actuating Stud Support 3E4 313467 2 58/ 3.6.57 Support - Power Strg. Cyl. Valve Actuating Stud 3E4 313466 1 58/ 3.6.58 Guide - Power Strg. Cyl. Valve Actuating Stud Support 3E4 313468 1 58/ 354547-S Pin - 1/8 x 1 Roll 1 58/ . 3.6.59 Seal - Power Strg. Cyl. Valve Actuating Stud 3E4 313455 1 58/ 3.6.60 Washer - Power Strg. Cyl. Valve Actuating Stud 3E4 313469 1 58/ 3.6.61 Stud - Power Strg. Cyl. Valve Actuating 3E4 313470 1 58/ 3.6.62 Nut - Power Strg. Cyl. Valve Actuating Stud Jam 3E4 313471 1 58/ 6.3.7 Pulley - Crankshaft 6C 313118 1 58/ 34808-S7 Washer 7/16 Lock 20330-58 Bolt 7/16 - 14 x 5/8 (Pulley to Hub) Hex Hd. 4 58/ Extension - Clutch Release Shaft Arm 7.3.25

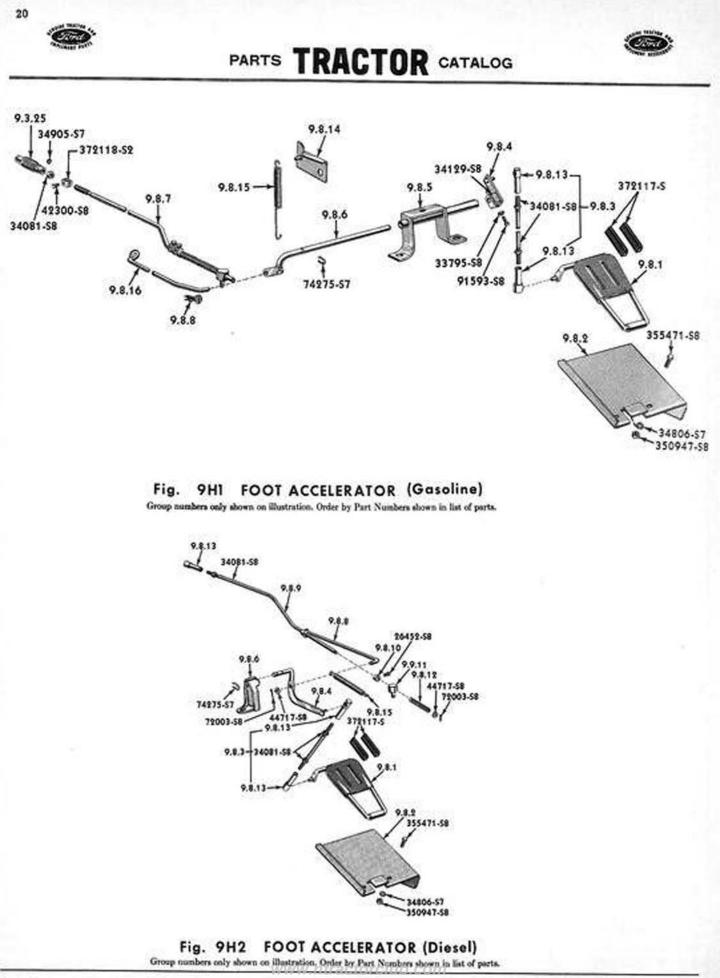
313605	1	58/
	www.ntractorclub.com	







ng:	PART NUMBER	PART NAME	REGO	MODEL OR SERIES	YEA
	8.	COOLING SYSTEM	٨		
	8.1	RADIATOR, SHROUD CONNECTIONS & REL	LATED PAR	TS	
		8.1.1 Radiator Assy.			
8A	313131		1		58/
		34808-S7 Washer 7/16 Lock			
		34090-S8 Nut 7/16 - 14 Hex 351641-S8 Bolt 7/16 - 14 x 1.00 (Rad. to			-
		Front Axle Support) Hex Hd.	2		58/
		87976-S Connector 1/2 Inverted Flare	-		
		Tube	2		58/
		8.1.2 Cock Assy Radiator Drain			
8A	9N-8115-B		T.I		
201	011 0110-D		1		58/
		8.1.3 Cap Assy Radiator			
8A	1T-8100-A2		1		58/
_					100
		8.1.6 Insulator - Radiator Support			
BA_	NAA-8125-A		2		58/
12	D) Nov Oversing				
		8.1.7 Hose - Cylinder Head & Radiator			
A	310048	Upper W/Power Steering	1		58/
BA_	313151	Radiator Lower	1		58/
-					
		8.1.8 Clamp Assy Hose			
BA	60-8287-A	Lower Radiator Hose	2		58/
BA	8CM-8287	Upper Radiator Hose	2		58/
-		8.1.9 Shroud - Fan	1		_
-		6.1.9 Shroud - Fan	in the second		
A	313142		1		58/
		357622-S8 Screw & L/W #8 - 32 x 3/8			30.24
		(Shroud to Radiator)	6		58/
-		8.1.10 Connection - Water Outlet	4		
A	310031	W/Power Steering	1.1		1
-	010001	34806-S7 Washer 5/16 Lock	1		58/
		20366-S8 Bolt 5/16 - 18 x 7/8 (Water Outlet Conn. to Cyl. Hd.) Hex Hd.	2.1		
-		Outlet Conn. to Cyl. Hd.) Hex Hd.	2		58/
-		8.1.11 Gasket - Water Outlet Connection			
A	EAF-8255-A				Les
			1	- (()	58/
		8.1.12 Thermostat Assy Water			
A	EAF-8575-B	Except Diesel	1		58/
BA	EBE-8575-B	Diesel Only	1		58/
	-				_
-		8.1.14 Shield - Radiator Lower Hose			
	312920	8.1.14 Shield - Radiator Lower Hose	1		58/







YEAR

PARTS TRACTOR CATALOG

PART NUMBER PART NAME FIG

FUEL SYSTEM

MODEL OR SERIES

REGO

9.

9.8

ACCELERATOR & RELATED PARTS

9.8.1 Pedal Assy. - Accelerator

9H	312768		1	58/
-		372117-S Bumper - Accelerator Pedal	2	58/
-		0.8.2 Dista Association Dudui Marrilla		

Plate - Accelerator Pedal Mounting 9, 8, 2

9H	312761		1	58/
		34806-S7 Washer 5/16 Lock		100
_		350947-S8 Nut 5/16 - 24 Hex		
		355471-S8 Bolt 5/16 - 24 x . 75 (Plate to R. H. Running Board) Carr. Hd.	2	58/

Rod Assy. - Accelerator Pedal 9.8.3

9H	312769	Except Diesel	1	58/
9H	313049	Diesel Only	1	58/
_				

Lever Assy. - Accelerator Control 9.8.4

9H	312762	Except Diesel	1	58/
		34129-S Nut 1/4 - 20 Square		
		33795-S8 Nut 1/4 - 20 Hex		
		91593-S8 Screw 1/4 - 20 x . 75 (Lever to Shaft) Cone Point Set	1	58/
9H	313052	Diesel Only	1	58/
		44726-S8 Washer 3/8 Flat		1.11
		74275-S7 Spring - Retainer (Lever to Support)	1	58/

9.8.5 Support - Accelerator Control

9H	312766	Except Diesel	1 58/
9H	313051	Diesel Only	1 58/

9.8.6 Shaft - Accelerator

9H	312765	Except Diesel	1	58/
		74275-S7 Retainer - Shaft Spring	1	58/
		The second second provide the second s		

9.8.7 Rod & Guide Assy. - Throttle Control

9H	312760	Except Diesel	1	58/
		42300-S8 Screw #10 - 16 x .38 Slotted Hex Hd. Tapping	3	58/
		34905-S7 Washer 1/4 Tooth Lock		
		34081-S8 Nut 1/4 - 28 (Rod & Guide to Rod End Assy.) Hex	1	58/
		72003-S8 Pin 1/16 x 1/2 (Rod to Bellcrank Assy.) Cotter	1	58/
_	-	372118-S2 Clip - (Rod & Guide Assy. R. P. M. Set)	1	58/





na:	PART NUMBER	PART NAME	REGTO	MODEL OR SERIES	YEAR
	9.	FUEL SYSTEM	1		
	1	9.8.8 Rod - Accelerator Control			
9H	312767	Except Diesel	1.1		1
9H	313057	Diesel Only	1		58/
					.98/
		9.8.9 Rod - Throttle Control			
9H	313056	Diesel Only	1		58/
		72003-S8 Pin 1/16 x 1/2 (Rod to Lever and Bellcrank Assy.) Cotter	2		58/
-		9.8.10 Stop - Throttle Control Rod	1.1		
644			1		
9H	313058	Diesel Only	2		58/
_		26452-S8 Screw #8 - 32 x 3/16 (Stop to Rod) Rd. Hd.	2		58/
		9.8.11 Guide - Throttle Control Rod			
9H	313059	Diesel Only	1		58/
					507
		9.8.12 Spring - Throttle Control Rod Stabilize	r		
9H	312821	Diesel Only	1		58/
		44717-S Washer #12 V.S.			00/
_		72003-S8 Pin - 1/16 x 1/2 (Spring to Rod) Cotter	1		58/
		9.8.13 Connector Assy Throttle Control Ro	4		
9H	311924		10,		
-		34081-S8 Nut 1/4 - 28 (Connector to Rod)	2		58/
-		Hex Hex	2	and the state of the	58/
		9.8.14 Anchor - Accelerator Pedal Pressure)	Balance Sprin	s	
9H	312770	Except Diesel			1.0.1
9H	NAA-99595-B	Diesel Only	1		58/
227					00/
		9.8.15 Spring - Accelerator Pedal Pressure E	alance		
9H	NCA-9827-A	Except Diesel	1		58/
9H	313053	Diesel Only	1		\$8/

9.8.16 Clip - Rod End Governor Compensator

9H	3M-9825	1 58/
		www.ntractorclub.com

22





FIG:	PART NUMBER	PART NAME	REOD	MODEL OR SERIES	YEAR
	12.	ELECTRICAL WIRING, CA	BLES & LIGH	TS	
4	12.2	LAMPS, LAMP WIRING, LAMP SWITCH A	ND MOUNTING P	ARTS	
		12.2.5 Wiring Assy Switch to Headlamp	3		
12C	313358		1		58/
		12,2,11 Head Lamp Assy.			
12C	312551	6 Volt	2		58/
12C	312553	12 Volt	2		58/
		34809-S8 Washer 1/2 Lock			
		356083-S8 Nut 1/2 - 20 (Headlamp to Hood Front Grille) Hex	2		58/
-					
		12,2.14 Bulb - Headlamp			
12C	312554	6 Volt	2		58/
100	A14777		the second se	the second	

100	010001	0 4 04	4	58/
12C	312555	12 Volt	2	58/

12.2.17 Door Assy. - Headlamp

12C	312647	2	58/
		www.ntractorclub.com	0.07

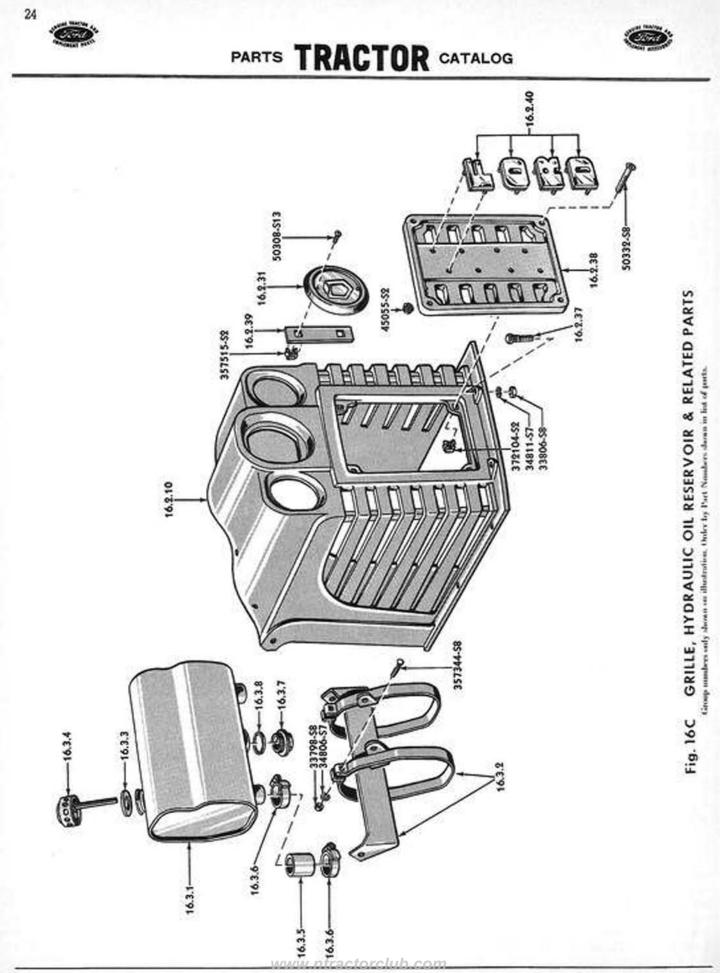




FIG:



25

YEAR

PARTS TRACTOR CATALOG

PART NUMBER

PART NAME

NO.

MODEL OR SERIES

16.

SHEET METAL & RELATED PARTS

16.2.2 Panel Assy. - Hood Top Center

16B	310891		-1	58/
		16.2.4 Panel & Gusset Assy Hood Side		
16B	312726	L.H.	1	58/
16B	312914	R.B.	1	58/
		351339-A2-S Washer .31 I.D. x 1.00 O.D. Rubber (used as Shim)	6	58/
		44724-S8 Washer . 38 I.D. Flat	2	58/
_		34806-S7 Washer 5/16 Lock		
_		33798-S8 Nut 5/16 - 24 Hex		
		372119-S100 Screw 5/16 - 24 x 1.25 (Panels & Reservoir to Grille) Truss Hd.	6	58/

16.2.8 Panel Assy. - Hood Top Rear

16B	310845		1	58/
16B	310849		1	58/
		354969-S100 Plug 2-1/16 (used to plug Indicator Hole in Panel)	1	58/
		74250-S7 Plug 1-1/8 (Inst. Light Hole)	1	58/
		34803-S7 Washer #10 Lock		
		34079-58 Nut #10 - 32 Hex		
		39032-S8 Screw #10 - 32 x . 38 (Rear Panel to Side Panels) Pan Hd,	2	58/
		34806-S7 Washer 5/16 Lock		
		33797-S8 Nut 5/16 - 18 Hex		
		88351-S8 Stud 5/16 - 24 - 18 x . 88 (Rear Panel to Side Panels) Screw	2	58/

16,2.9 Panel Assy. - Hood Rear Lower

312342			1	58/
	42905-58	Screw & L/W 5/16 - 24 x .75 Hex Hd.	4	58/
	354425-58	Screw 5/16 - 24 x .88 (Rear Panel to Side Panel) Truss Hd. Cross	4	58/
	354425-S8	Screw 5/16 - 24 x .88 (Rear Lower Panel to Rear Top Panel) Truss Hd, Cross	2	58/
	44730-S8	Washer 7/16 Flat		
	34808-S7	Washer 7/16 Lock		
	21443-S8	Bolt 7/16 - 14 x 1.00 (Rear Lower Panel to Actuator Assy.) Hex Hd,	2	58/
	312342	42905-S8 354425-S8 354425-S8 44730-S8 34808-S7	42905-S8 Screw & L/W 5/16 - 24 x .75 Hex Hd. 354425-S8 Screw 5/16 - 24 x .88 (Rear Panel to Side Panel) Truss Hd. Cross 354425-S8 Screw 5/16 - 24 x .88 (Rear Lower Panel to Rear Top Panel) Truss Hd. Cross 44730-S8 Washer 7/16 Flat 34808-S7 Washer 7/16 Lock 21443-S8 Bolt 7/16 - 14 x 1.00 (Rear Lower Panel to Actuator	42905-S8 Screw & L/W 5/16 - 24 x .75 Hex Hd. 4 354425-S8 Screw 5/16 - 24 x .88 (Rear Panel to Side Panel) Truss Hd. Cross 4 354425-S8 Screw 5/16 - 24 x .88 (Rear Lower Panel to Rear Top Panel) Truss Hd. Cross 4 354425-S8 Screw 5/16 - 24 x .88 (Rear Lower Panel to Rear Top 2 44730-S8 Washer 7/16 Flat 2 34808-S7 Washer 7/16 Lock 2 21443-S8 Bolt 7/16 - 14 x 1.00 (Rear Lower Panel to Actuator 4

16.2.10 Grille Assy. - Radiator

16C	312727	Incl. 6 Bolts	1	58/
		34811-S7 Washer 5/8 Lock		
		33806-S8 Nut 5/8 - 18 (Grille to Side Members & Frt. Axle Support)		
		Hex	6	58/





YEAR

PARTS TRACTOR CATALOG

PART NUMBER

NO. REG'D SHEET METAL & RELATED PARTS

MODEL OR SERIES

16.

16, 2.15 Catch Assy. - Hood Top Center Panel

PART NAME

16B	NAA-16645-C			2	58/
1		34803-S7	Washer #10 Lock		
		34079-58	Nut #10 - 32 Hex		
		39032-58	Screw #10 - 32 x .38 (Catch Assy. to R.H. Side Panel) Pan Hd.	2	
		351665-S8	Bolt #10 - 32 x . 38 (Catch Assy. to R.H. Side Panel) Carriage	2	58/
_					

16.2.16 Latch - Hood Top Center Panel Catch

16B	NAA-16628-C	2 Secondary	State Providence Contraction	2	58/
		34805-57	Washer 1/4 Lock		20/
		43260-58	Screw & L/W 1/4-20 x . 50 (Latch to Top Center Panel) Hex Hd.	2	58/
	1				

16.2.17 Spring - Hood Top Panel Lift

16B	NAA-16925-B			2	58/
		34803-57	Washer #10 Lock		00/
		34079-58	Nut #10 - 32 Hex		
		39032-58	Screw #10 - 32 x .38 (Catch Assy. & Spring to Side Panel R.H.) Pan Hd.	2	58/

16.2.18 Hinge - Hood Top Center Panel

16B	NAA-16689-C	Rear	1	58/
16B	311105	Front	1	58/
		354486-S2 Nut 3/8-16 (Spring Hinge to L.H. Side Panel) Hex	2	58/
		370986-S8 Screw 1/4 - 20 x .50 Hex Washer Hd. (Hinge to Center Panel Assy.) (Center Latch to Panel)	4	58/

16.2.19 Hinge - Hood Side Panel

NAA-16651-B			2	58/
	60903-S	Rivet 3/16 x 3/8 (Hinge & L.H. Side Panel) Oval Hd. Solid	4	58/
	NAA-16651-B	The second se	60903-S Rivet 3/16 x 3/8 (Hinge & L. H.	60903-S Rivet 3/16 x 3/8 (Hinge & L.H.

16.2.31 Emblem or Plate - Hood Front

16C	312718	Emblem	1	58/
22	19130-201	357515-S2 Nut 12-24 Cage		
		50308-S13 Screw 12 - 24 x 1.00 (Emblem to Plate) Rd, Hd, Cross Recessed	2	58/

16.2.37 Bolt - Hood Front Grille

16C	312738	Grille to Side Members & Support 6	58/
		www.ntractorclub.com	

26

F10:





YEAR

PARTS TRACTOR CATALOG

NO.

PART NUMBER FIG. 16.

SHEET METAL & RELATED PARTS

MODEL OR SERIES

16.2.38 Door - Hood Front Grille

PART NAME

16C	312798		1	58/
		372104-S2 Nut 3/8 - 16 Retainer		-
		50332-S8 Screw 3/8 - 16 x 1.50 (Door to Grille) Rd, Hd, Cross Recessed	4	58/
		16.2.39 Plate Assy Hood Front Emblem Mtg.	L	

16C	312740	Incl. 2 nuts	1	58/
1.000	1. 1993 <u>-</u> 1996 - 19	A REAL PROPERTY OF A REAL PROPER		

16.2.40 Letters - Front Grille Door

16C	1006691	"F"	1	58/
16C	1006692 "O" 1		1	58/
16C	1006693	"R"	1	58/
16C	1006694	"D"	1	58/
		45055-S2 Nut 1/4 (Letters to Front Grille Door) Spring Stud	8	58/
		Door) spring stea	0	

16.3

16C

RESERVOIR - HYDRAULIC EQUIPMENT OIL

16.3.1 Reservoir Assy Hydraulic Equipment Oil	16.3.1	Reservoir Assy.	- Hydraulic Equipment	011
---	--------	-----------------	-----------------------	-----

16C	312851	1	58/
_	1		112-11/

16.3.2 Strap Assy. - Hydraulic Equipment Oil Reservoir

16C	312782			1	58/
		34806-S7 W	Washer 5/16 Lock		
		33798-S8 N	Nut 5/16 - 24 Hex		
		10	Bolt 5/16 - 24 x 1.40/1.34 Strap to Reservoir) Carr. Hd.	2	58/

16.3.3 Gasket - Hydraulic Equip. Oil Reservoir Filter Cap

16C	313399			1		58/
		16.3.4	Cap Assy Hydraulic Equip. Oil Res	ervoir A	ur Filter	

16C	313398	1	58/

Hose - Hydraulic Equip. Oil Reservoir 16.3.5

16C	312735	2	58/

Clamp Assy. - Hydraulic Equip. Oil Reservoir Hose 16.3.6

16C	107325	4	58/

16.3.7 Plug - Hydraulic Equip. Oil Reservoir Filter Drain

Second States and Second		
9N-7010	1	58/

Gasket - Hydraulic Equip, Oil Reservoir Fill, Drain Plug 16.3.8

16C	8N-7011		1	1	58/
					-
30000	the second se	www.ntractorclub.con			



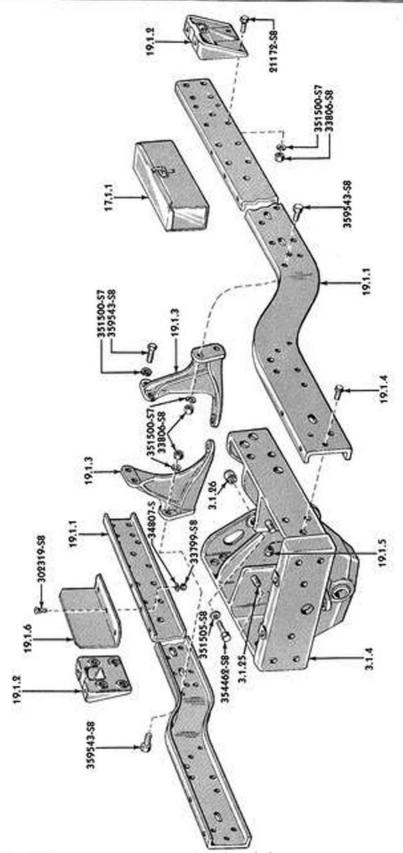


Fig. 19A FRAME & RELATED PARTS Group numbers only shown on Bastration. Order by Part Numbers down in first of parts.





TEAR

PARTS TRACTOR CATALOG

PART NUMBER 19.

na

PART NAME

NO. AEQ'D

NODEL OR SERIES

FRAME & RELATED PARTS

17.1.1 Box Assy, - Tool

_19A	312616		1	58/
		33800-S8 Nut 3/8 - 24 Hex		
		20389-S8 Bolt 3/8 - 24 x 1.00 (Tool Box to Side Member L. H.) Hex Hd.	3	58/

19.1

FRAME & RELATED PARTS

19.1.1 Member - Frame Side

312536	R.H.	1	58/
312537	L.H.	1	58/
	351500-S7 Washer 5/8 Lock		
	33806-58 Nut 5/8 - 18 Hex		
	21172-S8 Bolt 5/8 - 18 x 1.80 (Side Members to Hangers) Hex Hd.	8	58/
	351500-S7 Washer 5/8 Lock		
	33806-S8 Nut 5/8 - 18 Hex		
	359543-S8 Bolt 5/8 - 18 x 2.00 (Side Members to Brkts.) Hex Hd.	4	58/
		312537 L. H. 351500-S7 Washer 5/8 Lock 33806-S8 Nut 5/8 - 18 Hex 21172-S8 Bolt 5/8 - 18 x 1.80 (Side Members to Hangers) Hex Hd. 351500-S7 Washer 5/8 Lock 33806-S8 Nut 5/8 - 18 x 1.80 (Side Members to Hangers) Hex Hd. 351500-S7 Washer 5/8 Lock 33806-S8 Nut 5/8 - 18 Hex 359543-S8 Bolt 5/8 - 18 x 2.00 (Side	312537 L. H. 1 351500-S7 Washer 5/8 Lock 1 33806-S8 Nut 5/8 - 18 Hex 1 21172-S8 Bolt 5/8 - 18 x 1.80 (Side Members to Hangers) Hex Hd. 8 351500-S7 Washer 5/8 Lock 3 351500-S7 Washer 5/8 Lock 8 33806-S8 Nut 5/8 - 18 Hex 1

19.1.2 Hanger - Frame Side Member

19A	312627	Rear 2	58/
	1. 10 Section 6		

Bracket - Frame Side Member 19.1.3

312956	R.H.	1	58/
312957	L.H.	1	58/
	351500-S7 Washer 5/8 Lock		celle.
	372136-S8 Bolt 5/8 - 11 x 1.68 (Brkts to Trans.) Hex Hd.	6	58/
		312957 L.H. 351500-S7 Washer 5/8 Lock 372136-S8 Bolt 5/8 - 11 x 1.68 (Brkts to	312957 L.H. 1 351500-S7 Washer 5/8 Lock 1 372136-S8 Bolt 5/8 - 11 x 1, 68 (Brkts to 1

19.1.4 Bolt - Side Members to Axle Support

19A	312615	6	58/
			1000

19, 1, 5 Nut - Side Members to Axle Support Bolt

19A	BB-1120	6	58/

19.1.6 Guard - Foot

19A	312566			1	1	58/
		34807-57	Washer 3/8 Lock		100 - 10 - 10 - 10 - 10 - 10 - 10 - 10	
		33799-S8	Nut 3/8 - 16 Hex			
		302319-S8	Bolt 3/8 - 16 x 1,00 (Guard to R.H. Side Member)Rd. Hd.	3	t	58/
			www.ntractorclub.col	n		





YEAR

PARTS TRACTOR CATALOG

NO.

na: PART NUMBER PART NAME

MODEL OR SERIES

INDUSTRIAL TRACTOR ACCESSORIES

312533	Link - Drawbar Stabilizer	2	58/
230044	Pin - Anchor	2	58/
2N-608	Linch Pin & Locking Ring Assy.	2	58/
	351500-S7 Washer 5/8 Lock		500/
	33806-S8 Nut 5/8 - 18 (Anchor Pin) Hex	2	58/

INDUSTRIAL TRACTOR DECALS

313259	Model Identification	2	1821	58/
313260	Model Identification	2		58/
12) A				

INDUSTRIAL TRACTOR 'O' RINGS

87010-594	Power Steering Cylinder Valve Spool		
87014-594	Power Steering Pump Flow Director Seal		3.6.12
87016-594		1	3, 5, 29
CALL & CA	Power Steering Pressure Hose Bolt	1	3. 5. 73
87018-594	Power Steering Cylinder Valve Hsg. Plug	2	3.6.51
87021-S94	Power Steering Cylinder Valve Hsg. Plug	2	
87034-594	Power Steering Pressure Hose Bolt	1	3.6.51
87050-\$94	Power Steering Pump Outlet Fitting	1	3, 5, 73 3, 5, 15
87145-594	Power Steering Cylinder Piston Rod Guide	2	
87147-594	Power Steering Pump Housing	1	3.6.46
372489-S	Power Steering Cyl. Hsg. & Spool Valve, C	om	3.5.29
2012 CS 2017 C2 2	a state, c	7114	3, 6, 12

30



PARTS TRACTOR CATALOG Numerical Index

Basio	Name	Group Mumber	Basi	с Кале	Group Manbe
2N-1012	Nut - Front Wheel	1.1.6	312342	Panel Assy Hood Rear Lower	16,2,9
1120	Nut - Side Mbr. to Support Bolt	19.1.5	312518	Cup - Front Wheel Brg.	1.1.8
195	Washer - Front Hub Brg. Retainer	3.1.14	312520	Cone & Roller, Front Wheel	1.1.7
324	Arm - Brake Pawl	2.2.11	312523	Retainer, Front Hub	1.1.9
10.00		CANTER TRACE IN	312536	Member - Frame Side R. H.	19.1.1
342	W/Return tubes Cyl. to Cooler	3.5.13	312537	Member - Frame Side R.H.	19.1.1
	Sector - Brake Pawl	2.2.14			3.1.1
110	Bushing - Front Wheel Spindle	3.1.2	312538	Axle Assy Front	
3115	Pin - Spindle	3, 1, 22	312548	Cup - Front Wheel Brg,	1.1.8
3122	Pin - Spindle Locking	3.1.29	312551	Head Lamp Assy.	12.2.1
123	Bearing Assy Spindle Pin	3.1.23	312553	Head Lamp Assy.	12, 2, 1
3125	Ring - Spindle Pin Seal	3.1.28	312554	Bulb - Headlamp	12.2.1
3332	Cover Assy, or Seal - Dust	3.3.6	312555	Bulb - Headlamp	12, 2, 14
3517	Bearing Assy Strg. Column	3.4.35	312557	Spacer - Front Axle	3.1.18
3518	Seat - Strg. Col. Brg. Spring	3.4.34	312558	Spacer - Front Axle	3.1.18
3520	Spring - Strg. Column Brg.	3.4.33	312560	Pin - Front Axle	3.1.5
612	Kit - Rotor	3.5.72	312562	Bushing - Front Axle	3.1.8
L-4221	Cone & Roller, Front Wheel	1.1.7	312563	Bushing - Front Axle	3.1.8
4636	Washer - Front Axle Pin Lock	3.1.27	312565	Shield - Front Wheel Hub Mud	3.1.24
5038					19.1.6
	Insulator Assy Support	3.1.26	312566	Guard - Foot	
7010	Plug - Hyd, Equip, Oil Reserv, Drain		312591	Arm - Front Axle Spindle	3.3.1
7011	Gasket - Reservoir Drain Plug	16.3.8	312592	Arm - Front Axle Spindle	3.3.1
8100	Cap Assy Radiator	8.1.3	312593	Spindle Assy Front Wheel	3.1.13
8115	Cock Assy Radiator Drain	8.1.2	312596	Support Assy Front Axle	3.1.4
8125	Insulator - Radiator Support	8,1.6	312599	Stud - Front Axle Support	3.1.25
8255	Gasket - Water Outlet Conn.	8, 1, 11	312615	Bolt - Side Mbrs, to Axle Support	19.1.4
3287	Clamp Assy Hose	8.1.8	312616	Box Assy Tool	17.1.1
3575	Thermostat Assy Water	8,1,12	312627	Hanger - Frame Side Member	19.1.2
9825	Clip - Parking Brake Control Rod	2, 2, 18	312647	Door Assy Headlamp	12.2.1
9825	Carrier Street Andread Street Andread Street Stree Street Street Stre		312718	Emblem or Plate - Hood Front	16,2,3
9827	Clip - Rod End Gov. Compensator	9.8.16		the second se	
	Spring - Pedal Pressure Balance	9.8.15	312726	Panel & Gusset Assy, -Hood Side	16.2.4
16628	Latch - Hood Top Ctr. Panel Catch	16,2,16	312727	Grille Assy Radiator	16,2,1
16645	Catch Assy Hood Top Ctr. Panel	16.2.15	312735	Hose - Hyd. Equip. Oil Reservoir	16.3.5
16651	Hinge - Hood Side Panel	16, 2, 19	312738	Bolt - Hood Front Grille	16.2.3
16689	Hinge - Hood Top Center Panel	16.2.18	312743	Wheels	1,1,1
16925	Spring - Hood Top Panel Lift	16.2.17	312760	Rod & Guide Assy Throttle Control	9.8.7
22071	Lever - Parking Brake	2.2.13	312761	Plate - Accelerator Pedal Mtg.	9.8.2
22072	Lever - Parking Brake	2.2.13	312762	Lever Assy Accelerator Control	9.8.4
22785	Pawl - Brake	2.2.12	312765	Shaft - Accelerator	9.8.6
33547	Gasket - Pump Orifice	3. 5. 44	312768	Support - Accelerator Control	9.8.5
33553	Reinf Oil Reservoir Orifice		312767	Rod - Accelerator Control	9.8.8
33611		3.5.42			
	Shaft - Pump Rotor	3.5.25	312768	Pedal Assy Accelerator	9.8.1
33623	Seal Assy Pump Shaft Oil	3.5.30	312769	Rod Assy Accelerator Pedal	9.8.3
33627	Fitting - Pump Valve Outlet	3, 5, 15	312770	Anchor - Balance Spring	9.8.14
33633	Pin - Pump Rotor Drive	3.5.24	312782	Strap Assy Hyd. Equip. Oil Reserv.	
99595	Anchor - Balance Spring	9.8.14	312798	Door - Hood Front Grille	16.2.3
107325	Clamp Assy Reservoir Hose	16.3.6	312817	Guide - Parking Brake	2.2.15
231115	Stud - Oil Reservoir	3.5.40	312818	Rod - Parking Brake Pawl Control	2.2.16
231133	Clamp Assy Reservoir Cover	3, 5, 35	312819	Rod - Parking Brake Pawl Control	2.2.16
231134	Cover Assy Oil Reservoir	3.5.36	312820	Handle - Parking Brake Control Rod	2.2.20
231191	Gasket - Oil Reservoir Cover		312821	Spring - Parking Brake Pawl Control	2,2,17
309567	End Assy Tie Rod	3.5.37	10000000000	Spring - Throttle Control Rod	9.8.12
		3.3.5	312821		
309568	End Assy Tie Rod	3.3.5	312822	Spring - Parking Brake Pawl Control	2.2.17
310031	Connection - Water Outlet	8.1.10	312851	Reservoir Assy Hyd. Equip. Oil	16.3.1
310039	Rod - Pump Adj. Turnbuckle	3.5.47	312886	Handle - Parking Brake Control Rod	2.2.20
310042	Turnbuckle - Pump Adj.	3, 5, 46	312914	Panel & Gusset Assy, - Hood Side	16,2,4
310043	Rod - Pump Adj. Turnbuckle	3.5.47	312920	Shield - Radiator Lower Hose	8, 1, 14
310048	Hose - Cyl, Head & Radiator Upper	8.1.7	312929	Sleeve - Strg. Drag Link Adj.	3.3.3
310845	Panel Assy Hood Top Rear	16.2.8	312956	Bracket - Frame Side Mor. R.H.	19.1.3
310849	Panel Assy Hood Top Rear	16.2.8	312957	Bracket - Frame Side Mbr. L.H.	19.1.3
10891	Panel Assy Hood Top Center		313020	Hub & Bolt Assy.	1.1.4
311105		16.2.2	100000000000000000000000000000000000000		1,1,5
311924	Hinge - Hood Top Center Panel	16.2.18	313022	Bolt, Front Wheel	1.1.10
011024	Connector - Throttle Control	9.8.13	313023	Cup - Front Hub	4. 4. 10
		ww.ntrac	norciup.	com	1







PARTS TRACTOR CATALOG Numerical Index

Bast	ic Name	Group Number	Bea	io Name	Group Manber
313049	Rod Assy Accelerator Pedal	9.8.3	313462	Hsg. & Spool Assy Cyl. Valve	3. 6. 12
313051	Support - Accelerator Control	9.8.5	313463	Plug - Cyl. Valve Hsg.	3.6.51
313052	Lever Assy Accelerator Control	9.8.4	313464	Plug - Cyl. Valve Spring	3.6.47
313053	Spring - Pedal Pressure Balance	9.8.15	313465	Pin - Cyl. Valve Actuating	3. 6. 55
313056	Rod - Throttle Control	9.8.9	313466	Support - Cyl. Valve Actuating Stud	3.6.57
313057	Rod - Accelerator Control	9.8.8	313467	Bushing - Cyl. Valve Actuating Stud	3.6.56
313058	Stop - Throttle Control Rod	9.8.10	313468	Guide - Actuating Stud Support	3.6.58
313059 313118	Guide - Throttle Control Rod	9.8.11	313469	Washer - Cyl. Valve Actuating Stud	3.6.60
313131	Pulley - Crankshaft	6.3.7	313470	Stud - Cyl. Valve Actuating	3.6.61
313140	Radiator Assy. Wheel Assy Steering	8.1.1	313471	Nut - Cyl. Valve Actuating Stud Jam	3.6.62
313140	Shroud - Fan	3.4.36	313472	Sleeve - Cyl. Conn. Rod End	3.6.45
313148	Pump, Reservoir & Pulley Assy.	8.1.9	313473	End Assy Power Strg. Cyl.	3.3.5
313149	Belt - Power Strg. Pump	3.5.1	313474	End Assy Power Strg. Cyl.	3.3.5
313150	Pulley - Power Strg. Pump	3.5.10 3.5.8	313475	Tube Assy Cyl. Inner	3.6.36
313151	Hose - Cyl. Head & Radiator Lower	10.000	313476	Piston Rod Assy Cyl.	3.6.48
313174	Shield Assy.	8.1.7	313477	Guide - Cyl. Piston Rod	3.6.46
313179	Tube Assy Power Strg. Return	3.4.70 3.5.11	313478	Tube Assy Cyl. Outer	3.6.36
313180	Hose - Power Strg. Return	3. 5. 11	313534	Conduit Assy.	3.4.73
313181	Tube & Hose Assy Pump	3. 5. 12	313549 313552	Filter - Pump By-Pass	3.5.74
313197	Rims - Rear Wheels	1.2.1	313553	Cover Assy. or Seal - Dust	3.3.6
313269	Tube Assy Power Strg. Return	3. 5. 11	313356	Cover Assy Pump Hsg.	3.5.22
313270	Tube Assy Power Strg. Return	3.5.11	313548	Housing Assy Steering Gear	3.4.2
313271	Hose - Power Strg. Return	3.5.11	313540	Retainer - Pwr. Strg. Pump Gasket Cable & Conduit Assy.	3. 5. 75
313272	Shield Assy.	3.4.70	313554	Pedal - Brake R. H.	3. 4. 72
313293	Washer	3.4.71	313572	Bracket - P.S. Control Cable	2.2.1
313307	Bolt - Pressure Hose	3.5.73	313574	Bracket - P.S. Control Cable	3.4.74
313338	Spacer - Pwr. Strg. Actuator Hsg.	3.4.59	313575	Bracket - P.S. Control Cable	3.4.74
313340	Washer - Actuator Shaft	3.4.66	313605	Extension - Clutch Release Shaft Arn	3.4.74
313341	Cap - Power Steering Actuator	3.4.68	1006691	Letters - Front Grille Door	n 7.3.25 16.2.40
313342	Seat - Actuator Friction Spring	3.4.67	1006692	Letters - Front Grille Door	16.2.40
313343	Spring - Actuator Friction	3.4.64	1006693	Letters - Front Grille Door	16.2.40
313345	Bushing - Actuator Wheel	3, 4, 63	1006694	Letters - Front Grille Door	16,2,40
313346	Wheel - Power Strg. Actuator	3.4.61		1 1 1 1 1 1 1 1 1 1 1 1 1 1 1 1 1 1 1	1
313347	Washer - Actuator Friction	3.4.60			
313348	Shaft Assy Strg.	3.4.26	1		
313351 313353	Pump Assy Power Strg.	3.5.14	1		
313355	Elem, Assy, - Oil Reserv. Filter	3.5.39			
313358	Reservoir & Tube Assy Oil Wiring Assy Switch to Headlamps	3.5.43			
313362	Ret. Assy Oil Reserv. Filt. Elem.	12.2.5			
313363	Support- Oil Reserv. Filt, Elem.	3.5.38 3.5.41	1		
313365	Housing Assy, - Pump	3.5.29	1		
313366	Valve Assy Pump	3.5.19	1		1
313371	Spring - Pump Flow Control Valve	3.5.17			
313372	Clamp Assy Power Strg. Hose	3, 5, 13			
313373	Bracket - Pump Tube	3. 5. 45			
313374	Emblem - Power Steering	3.4.47			
313395	Seal - Strg, Column Dust	3. 4. 32			
313398	Cap Assy Reservoir Filter	16.3.4		1.0	
313399	Gasket - Reservoir Filter Cap	16.3.3			
313421	Bracket - Pump Support	3.5.7			
313422	Washer - Actuator Shaft Thrust	3.4.62	1 1		
313444	Clamp Assy Power Strg. Hose	3. 5. 13			
313454	Seal - Cyl. Piston Rod Outer	3.6.8			
313455	Seal - Cyl. Valve Actuating Stud	3.6.59			
313456	Seal Assy Cyl. Piston Rod Inner	3.6.10			
313457	Seat - Cyl. Valve Body	3.6.52			
313458	"O'Ring - Cyl. Valve Hsg. & Spool	3.6.53			
313459	Ring - Cyl, Piston	3.6.49			
313460	Ret Hsg. & Spool "O"Ring	3.6.54			
313461	Retainer - Cyl. Inner Tube	3.6.50			
	V	ww.ntract	prclub.d	om	1 1 1 1 1